LAMPTUB 60 SURFACE TRACK



L61TK168MOOC927NB

LTUB60 TRACK 220 1680 4800 VWW COMF BK



Description:

Lamptub 60 model from LAMP to be installed on a surface-mounted rail. Made of recycled aluminium extrusion with circular section of 60mm and length of 1680mm, an opal comfort diffuser made of a translucent polycarbonate diffuser and an optical film to achieve a controlled light distribution and low UGR<19. Model for MID-POWER LED, with colour temperature 2700K with CRI90. Built-in electronic ON/OFF control gear. With IP20, IK07 degree of protection. Insulation class II. Group 0 photobiological safety. Lifetime: 72.000h L80 B10. Compatible with Lamp Nomadic system. Available finishes: White (RAL 9010), Black (RAL 9011), Wellbeing and BeSocial palette.



Finish: Matte black RAL 9011

Dimensions: 1.687 x 67 x 112 mm Weight: 3.780 g

Installation: 3-Circuit track

TECHNICAL SPECIFICATIONS:

Light output: 2.717 lm °K: 2700 Plum: 33,8W CRI: 90 Efficacy: 80,4 lm/w R9: 57 UGR: MacAdam: 3

Type: MID POWER LED Power Supply: 220-240V 50/60Hz

LED Lifetime: 50.000 L90 B10 (Ta=25°C) Gear: Electronic

30.3W Power:

Light output tolerance +/- 10%































CUSTOM MADE OPTIONS:



















LAMPTUB 60 SURFACE TRACK



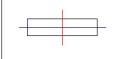
L61TK168MOOC927NB

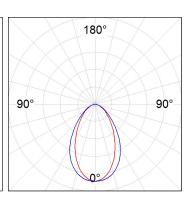
LTUB60 TRACK 220 1680 4800 VWW COMF BK


PHOTOMETRIC DATA:

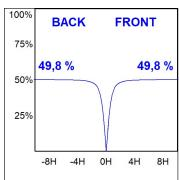
L61TK168MOOC927NB η = 100% Imax = 663 cd/klm UTE: 1,00C

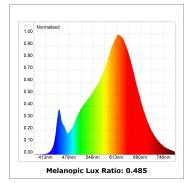
CIE: 66 90 99 100 100

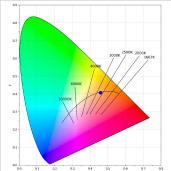


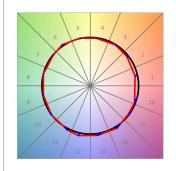


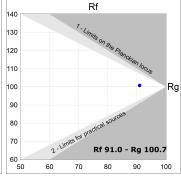












LAMPTUB 60 SURFACE TRACK



ACCESORIES:

Assembly



Product code:

L6SUECB



LTUB60 ACC. SUR END COVER BK.



Product code:

L6SUECW



LTUB60 ACC. SUR END COVER WH.



Product code:

L6SUECW3

Description:

LTUB60 ACC. SUR END COVER WE.



Product code:

L6SUECW4

Description:

LTUB60 ACC. SUR END COVER BS.