LAMPTUB 60 SURFACE TRACK



L61TK168LOOC930DB



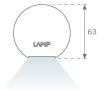
LTUB60 TRACK 220 1680 2600 WW COMF DA BK

Description:

Lamptub 60 model from LAMP to be installed on a surface-mounted rail. Made of recycled aluminium extrusion with circular section of 60mm and length of 1680mm, an opal comfort diffuser made of a translucent polycarbonate diffuser and an optical film to achieve a controlled light distribution and low UGR<19. Model for MID-POWER LED, with colour temperature 3000K with CRI90. Built-in electronic DALI control gear. With IP20, IK07 degree of protection. Insulation class II. Group 0 photobiological safety. Lifetime: 72.000h L80 B10. Compatible with Lamp Nomadic system. Available finishes: White (RAL 9010), Black (RAL 9011), Wellbeing and BeSocial palette.

Finish: Matte black RAL 9011

Dimensions: 1.687 x 67 x 112 mm **Weight:** 3.810 g



Installation: Suspended

TECHNICAL SPECIFICATIONS:

 Light output:
 1.396 lm
 °K:
 3000

 Plum:
 16,9W
 CRI:
 90

 Efficacy:
 82,6 lm/w
 R9:
 64

 UGR:
 <19</td>
 MacAdam:
 3

 Type:
 MID POWER LED
 Power Supply:
 220-240V 50/60Hz

 LED Lifetime:
 50.000 L90 B10 (Ta=25°C)
 Gear:
 Adjustable DALI

Power: 14.9W

Light output tolerance +/- 10%









CUSTOM MADE OPTIONS:





















LAMPTUB 60 SURFACE TRACK



L61TK168LOOC930DB

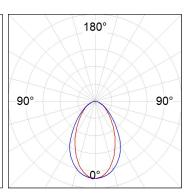
LTUB60 TRACK 220 1680 2600 WW COMF DA BK

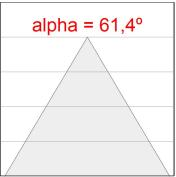
PHOTOMETRIC DATA:

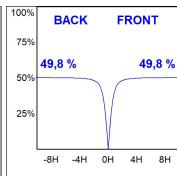
L61TK168LOOC930DB η = 100% Imax = 665 cd/klm UTE: 1,00C

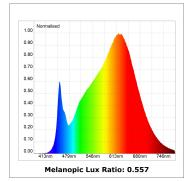
CIE: 66 90 99 100 100



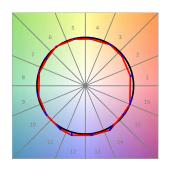














LAMPTUB 60 SURFACE TRACK



ACCESORIES:

Assembly



Product code:

L6SUECB



LTUB60 ACC. SUR END COVER BK.



Product code:

L6SUECW



LTUB60 ACC. SUR END COVER WH.



Product code:

L6SUECW3

Description:

LTUB60 ACC. SUR END COVER WE.



Product code:

L6SUECW4

Description:

LTUB60 ACC. SUR END COVER BS.