
LAMPTUB 60 SUSPENDED TRACK



L61ST168MOOP927D3

LTUB60 SUT 1680 4800 VWW OPAL DALI WE



Description:

Lamptub 60 model from LAMP to be installed on a suspended rail. Made of recycled aluminium extrusion with circular section of 60mm and length of 1680mm, with opal polycarbonate diffuser. Model for MID-POWER LED, with colour temperature 2700K with CRI90. Built-in electronic DALI control gear. With IP20, IK07 degree of protection. Insulation class II. Group 0 photobiological safety. Lifetime: 72.000h L80 B10. Compatible with Lamp Nomadic system. Available finishes: White (RAL 9010), Black (RAL 9011), Wellbeing and BeSocial palette.



Finish: Palette WELLBEING - 3 TEXTURED

1.687 x 67 x 80 mm Dimensions: Weight: 3.980 g

Installation: 3-Circuit track

TECHNICAL SPECIFICATIONS:

Light output: 2.936 Im °K: 2700 Plum: 33,8W CRI: 90 Efficacy: 86,9 lm/w R9: 57 Type: MID POWER LED MacAdam: 3

LED Lifetime: 72.000 L80 B10 (Ta=25°C) Power Supply: 220-240V 50/60Hz Gear: Power: 30.3W Adjustable DALI

Light output tolerance +/- 10%





























CUSTOM MADE OPTIONS:



















LAMPTUB 60 SUSPENDED TRACK

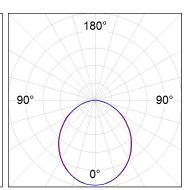


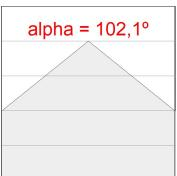
L61ST168MOOP927D3

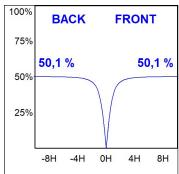
LTUB60 SUT 1680 4800 VWW OPAL DALI WE

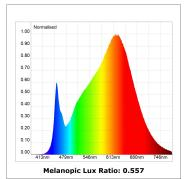
PHOTOMETRIC DATA:

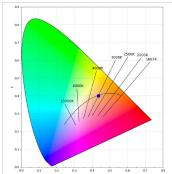
L61ST168MOOP927N3 η = 100% Imax = 390 cd/kIm UTE: 1,00E + 0,00T CIE: 50 81 97 100 100

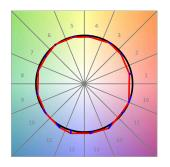














Data according to regulations 2019/2020/EU and 2019/2015/EU

LAMPTUB 60 SUSPENDED TRACK



ACCESORIES:

Assembly



Product code:

L6SUECB



LTUB60 ACC. SUR END COVER BK.



Product code:

L6SUECW



LTUB60 ACC. SUR END COVER WH.



Product code:

L6SUECW3

Description:

LTUB60 ACC. SUR END COVER WE.



Product code:

L6SUECW4

Description:

LTUB60 ACC. SUR END COVER BS.