LAMPTUB 60 SUSPENDED TRACK



L61ST168MOOC9TWDW





Description:

Lamptub 60 model from LAMP to be installed on a suspended rail. Made of recycled aluminium extrusion with circular section of 60mm and length of 1680mm, an opal comfort diffuser made of a translucent polycarbonate diffuser and an optical film to achieve a controlled light distribution and low UGR<19. Model for MID-POWER LED, with TW colour temperature with CRI90. Built-in electronic DALI control gear. With IP20, IK07 degree of protection. Insulation class II. Group 0 photobiological safety. Lifetime: 72.000h L80 B10. Compatible with Lamp Nomadic system. Available finishes: White (RAL 9010), Black (RAL 9011), Wellbeing and BeSocial palette.



Finish: Matte white RAL 9010

1.687 x 67 x 80 mm Dimensions: Weight: 4.010 g

Installation: Suspended

TECHNICAL SPECIFICATIONS:

Light output: 2.794 lm °K: TW Plum: 33W CRI: 90 Efficacy: 84,7 lm/w 3 MacAdam:

UGR: <19 Power Supply: 220-240V 50/60Hz Type: MID POWER LED Gear: Adjustable DALI DT8

LED Lifetime: 50.000 L80 B10 (Ta=25°C)

27.7W Power:

Light output tolerance +/- 10%



























CUSTOM MADE OPTIONS:









Data according to regulations 2019/2020/EU and 2019/2015/EU







LAMPTUB 60 SUSPENDED TRACK



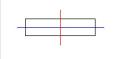
L61ST168MOOC9TWDW

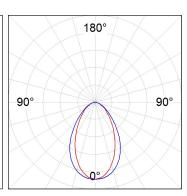
LTUB60 SUT 1680 4900 TW COMF DALI WH


PHOTOMETRIC DATA:

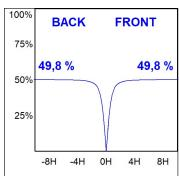
 $\label{eq:eta} L61ST168MOOC9TWDW $$\eta = 100\%$$ $$\text{Imax} = 663 \text{ cd/klm}$$$ $$\text{UTE: 1,00C}$$$

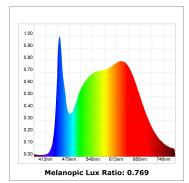
CIE: 66 90 99 100 100

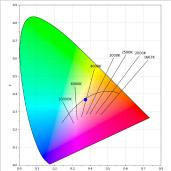


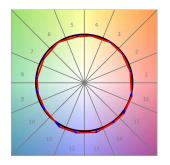


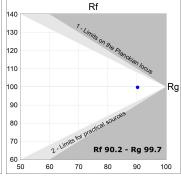












LAMPTUB 60 SUSPENDED TRACK



ACCESORIES:

Assembly



Product code:

L6SUECB



LTUB60 ACC. SUR END COVER BK.



Product code:

L6SUECW



LTUB60 ACC. SUR END COVER WH.



Product code:

L6SUECW3

Description:

LTUB60 ACC. SUR END COVER WE.



Product code:

L6SUECW4

Description:

LTUB60 ACC. SUR END COVER BS.