
# LAMPTUB 60 SUSPENDED TRACK

# L61ST168MOIP9TWD3



### LTUB60 SUT 1680 7100 TW D/I COMF DALI WE

Palette WELLBEING - 3 TEXTURED s: 1.687 x 67 x 80 mm

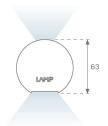
#### **Description:**

Finish:

Dimensions:

Lamptub 60 model from LAMP to be installed on a suspended rail. Made of recycled aluminium extrusion with circular section of 60mm and length of 1680mm. Direct-indirect light model with an opal comfort diffuser made of a translucent polycarbonate diffuser and an optical film to achieve a controlled light distribution and low UGR<19. Model for MID-POWER LED, with TW colour temperature with CRI90. Built-in electronic DALI control gear. With IP20, IK07 degree of protection. Insulation class II. Group 0 photobiological safety. Lifetime: 72.000h L80 B10. Compatible with Lamp Nomadic system. Available finishes: White (RAL 9010), Black (RAL 9011), Wellbeing and BeSocial palette.

Weight: 4.160 g

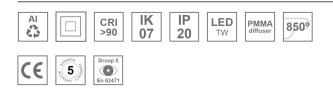


Installation: Suspended

#### **TECHNICAL SPECIFICATIONS:**

Light output:	4.465 lm	°K :	TW
Plum:	51,5W	CRI :	90
Efficacy:	86,7 lm/w	MacAdam:	3
UGR:	<19	Power Supply:	220-240V 50/60Hz
Туре:	MID POWER LED	Gear:	Adjustable DALI DT8
LED Lifetime:	50.000 L80 B10 (Ta=25°C)		
Power:	52.4W		

#### Light output tolerance +/- 10%



### **CUSTOM MADE OPTIONS:**



Worktitude for light

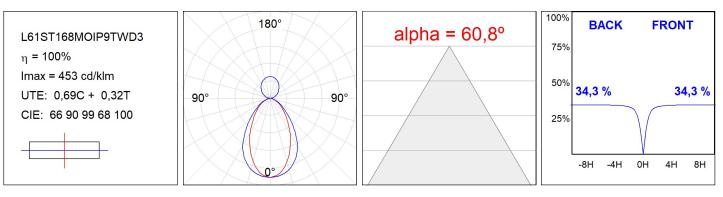
# LAMPTUB 60 SUSPENDED TRACK

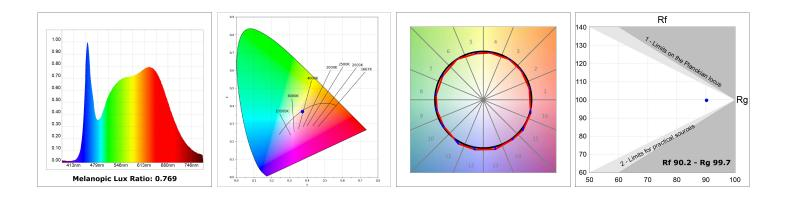
L61ST168MOIP9TWD3

LTUB60 SUT 1680 7100 TW D/I COMF DALI WE



### **PHOTOMETRIC DATA :**





# LAMPTUB 60 SUSPENDED TRACK

# ACCESORIES :

## Assembly



Product code: L6SUECB

Description: LTUB60 ACC. SUR END COVER BK.



Product code: L6SUECW

Description: LTUB60 ACC. SUR END COVER WH.

Worktitude for light



Product code: L6SUECW3

Description: LTUB60 ACC. SUR END COVER WE.



Product code: L6SUECW4

Description: LTUB60 ACC. SUR END COVER BS.