LAMPTUB 60 SUSPENDED TRACK



L61ST168MOIP940D4



LTUB60 SUT 1680 7600 NW D/I COMF DALI BS

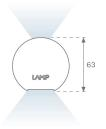
Description:

Lamptub 60 model from LAMP to be installed on a suspended rail. Made of recycled aluminium extrusion with circular section of 60mm and length of 1680mm. Direct-indirect light model with an opal comfort diffuser made of a translucent polycarbonate diffuser and an optical film to achieve a controlled light distribution and low UGR<19. Model for MID-POWER LED, with colour temperature 4000K with CRI90. Built-in electronic DALI control gear. With IP20, IK07 degree of protection. Insulation class II. Group 0 photobiological safety. Lifetime: 72.000h L80 B10. Compatible with Lamp Nomadic system. Available finishes: White (RAL 9010), Black (RAL 9011), Wellbeing and BeSocial palette.

Finish: Palette BE SOCIAL - 4 TEXTURED

Dimensions: 1.687 x 67 x 80 mm Weight: 3.980 g

Installation: 3-Circuit track



TECHNICAL SPECIFICATIONS:

Light output: 4.527 lm °K: 4000 Plum: 50,8W CRI: 90 Efficacy: 86,3 lm/w 70 R9: UGR: MacAdam: 3

Type: MID POWER LED Power Supply: 220-240V 50/60Hz LED Lifetime: 72.000 L80 B10 (Ta=25°C) Gear: Adjustable DALI

45.2W Power:

Light output tolerance +/- 10%



























Data according to regulations 2019/2020/EU and 2019/2015/EU













LAMPTUB 60 SUSPENDED TRACK

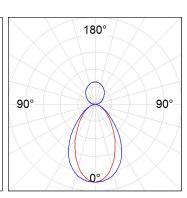



L61ST168MOIP940D4

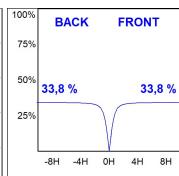
LTUB60 SUT 1680 7600 NW D/I COMF DALI BS

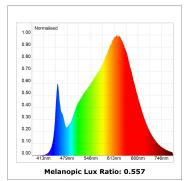
PHOTOMETRIC DATA:

L61ST168MOIP940N4 η = 100% Imax = 447 cd/klm UTE: 0,68C + 0,33T CIE: 66 90 99 67 100

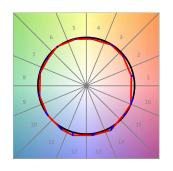














Data according to regulations 2019/2020/EU and 2019/2015/EU

LAMPTUB 60 SUSPENDED TRACK



ACCESORIES:

Assembly



Product code:

L6SUECB



LTUB60 ACC. SUR END COVER BK.



Product code:

L6SUECW



LTUB60 ACC. SUR END COVER WH.



Product code:

L6SUECW3

Description:

LTUB60 ACC. SUR END COVER WE.



Product code:

L6SUECW4

Description:

LTUB60 ACC. SUR END COVER BS.