# **LAMPTUB 60 SUSPENDED TRACK**



# L61ST168MOIO930NW

# LTUB60 SUT 1680 7300 WW D/I OPAL WH



# Description:

Lamptub 60 model from LAMP to be installed on a suspended rail. Made of recycled aluminium extrusion with circular section of 60mm and length of 1680mm. Direct-indirect light model with opal polycarbonate diffuser. Model for MID-POWER LED, with colour temperature 3000K with CRI90. Built-in electronic ON/OFF control gear. With IP20, IK07 degree of protection. Insulation class II. Group 0 photobiological safety. Lifetime: 72.000h L80 B10. Compatible with Lamp Nomadic system. Available finishes: White (RAL 9010), Black (RAL 9011), Wellbeing and BeSocial palette.



Finish: Matte white RAL 9010

1.687 x 67 x 80 mm Dimensions: Weight: 3.980 g

Installation: 3-Circuit track

# **TECHNICAL SPECIFICATIONS:**

Light output: 4.479 lm °K: 3000 Plum: 50,8W CRI: 90 Efficacy: 88,2 lm/w 64 R9: Type: MID POWER LED MacAdam: 3

LED Lifetime: 72.000 L80 B10 (Ta=25°C) Power Supply: 220-240V 50/60Hz

Gear: Power: 45.2W Electronic

#### Light output tolerance +/- 10%

























# **CUSTOM MADE OPTIONS:**









Data according to regulations 2019/2020/EU and 2019/2015/EU











# **LAMPTUB 60 SUSPENDED TRACK**

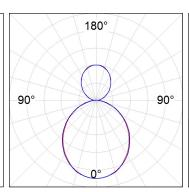



L61ST168MOIO930NW

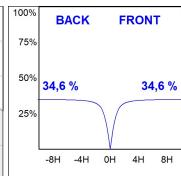
LTUB60 SUT 1680 7300 WW D/I OPAL WH

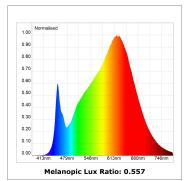
# **PHOTOMETRIC DATA:**

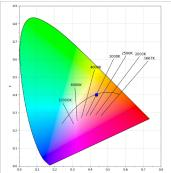
L61ST168MOIO930NW  $\eta$  = 100% lmax = 269 cd/klmUTE: 0,69E + 0,31T CIE: 50 81 97 69 100

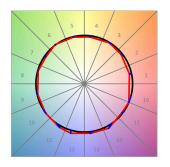


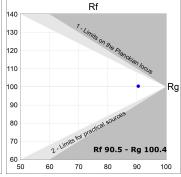












# **LAMPTUB 60 SUSPENDED TRACK**



# ACCESORIES:

# **Assembly**



Product code:

L6SUECB



LTUB60 ACC. SUR END COVER BK.



Product code:

L6SUECW



LTUB60 ACC. SUR END COVER WH.



Product code:

L6SUECW3

Description:

LTUB60 ACC. SUR END COVER WE.



Product code:

L6SUECW4

Description:

LTUB60 ACC. SUR END COVER BS.