## **LAMPTUB 60 SUSPENDED TRACK**



## L61ST168LOIP940DW





## Description:

Lamptub 60 model from LAMP to be installed on a suspended rail. Made of recycled aluminium extrusion with circular section of 60mm and length of 1680mm. Direct-indirect light model with an opal comfort diffuser made of a translucent polycarbonate diffuser and an optical film to achieve a controlled light distribution and low UGR<16. Model for MID-POWER LED, with colour temperature 4000K with CRI90. Built-in electronic DALI control gear. With IP20, IK07 degree of protection. Insulation class II. Group 0 photobiological safety. Lifetime: 72.000h L80 B10. Compatible with Lamp Nomadic system. Available finishes: White (RAL 9010), Black (RAL 9011), Wellbeing and BeSocial palette.



Finish: Matte white RAL 9010 Dimensions: 1.687 x 67 x 80 mm

Weight: 3.980 g

Installation: 3-Circuit track

## **TECHNICAL SPECIFICATIONS:**

Light output: 2.874 lm °K: 4000 Plum: 33,9W CRI: 90 Efficacy: 84,8 lm/w 70 R9: UGR: MacAdam: 3

Type: MID POWER LED Power Supply: 220-240V 50/60Hz LED Lifetime: 72.000 L80 B10 (Ta=25°C) Gear: Adjustable DALI

29.8W Power:

# Light output tolerance +/- 10%

































# **CUSTOM MADE OPTIONS:**



















## **LAMPTUB 60 SUSPENDED TRACK**

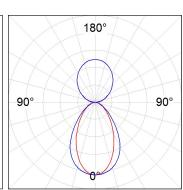



L61ST168LOIP940DW

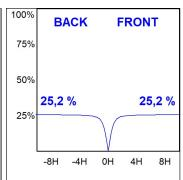
## LTUB60 SUT 1680 5100 NW D/I COMF DALI WH

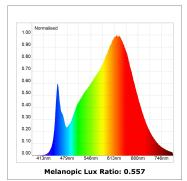
## **PHOTOMETRIC DATA:**

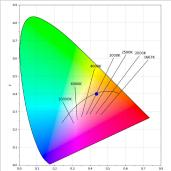
L61ST168LOIP940NW  $\eta$  = 100% lmax = 334 cd/klmUTE: 0,50C + 0,50T CIE: 66 90 99 50 100

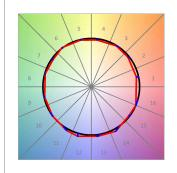














# **LAMPTUB 60 SUSPENDED TRACK**



# ACCESORIES:

# Assembly



Product code:

L6SUECB



LTUB60 ACC. SUR END COVER BK.



Product code:

L6SUECW



LTUB60 ACC. SUR END COVER WH.



Product code:

L6SUECW3

Description:

LTUB60 ACC. SUR END COVER WE.



Product code:

L6SUECW4

Description:

LTUB60 ACC. SUR END COVER BS.