## **LAMPTUB 60 SUSPENDED TRACK**



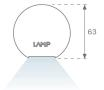
## L61ST112MOTE930DB

## LTUB60 SUT 1120 2960 9WW TECH DA BK

## Description:

""""Luminaire to be installed on a suspended rail, model LAMPTUB 60 TECH by LAMP. Made of 80% recycled aluminium extrusion, with circular section of 60mm and length 1120 mm, with matt black reflector ULTRA COMFORT and optics for light distribution control and low glare UGR<16. Model for MID-POWER LED, with colour temperature 3000K and CRI90. Built-in electronic DALI wiring. With IP20, IK07 degree of protection. Insulation class II. Photobiological safety group 0. Lifetime:50000 L90 B10 Available finishes: White (RAL 9010), Black (RAL 9011), Wellbeing and BeSocial palette. Compatible with Lamp Nomadic system. "" "

Finish: Matte black RAL 9011 1.120 x 67 x 80 mm Dimensions:



Installation: Suspended

## **TECHNICAL SPECIFICATIONS:**

Light output: 1.680 lm °K: 3000 Plum: 17,8W CRI: 90 Efficacy: 94,4 lm/w 61 R9: UGR: MacAdam: 3

Type: MID POWER LED Power Supply: 220-240V 50/60Hz LED Lifetime: 50.000 L90 B10 (Ta=25°C) Gear: Adjustable DALI

14W Power:

Light output tolerance +/- 10%

# **CUSTOM MADE OPTIONS:**





















## **LAMPTUB 60 SUSPENDED TRACK**

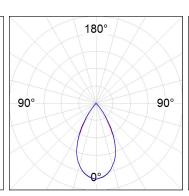


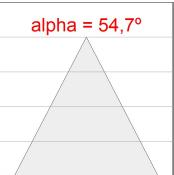
L61ST112MOTE930DB

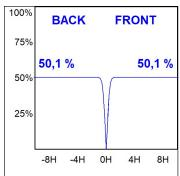
## LTUB60 SUT 1120 2960 9WW TECH DA BK

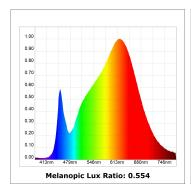
## **PHOTOMETRIC DATA:**

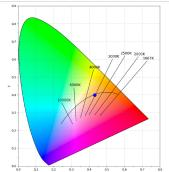
L61ST112MOTE930DB  $\eta$  = 100% lmax = 1305 cd/klmUTE: CIE: 98 100 100 100 100

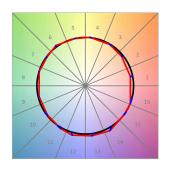


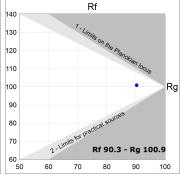












# **LAMPTUB 60 SUSPENDED TRACK**



# ACCESORIES:

# **Assembly**



Product code:

L6SUECB



LTUB60 ACC. SUR END COVER BK.



Product code:

L6SUECW



LTUB60 ACC. SUR END COVER WH.



Product code:

L6SUECW3

Description:

LTUB60 ACC. SUR END COVER WE.



Product code:

L6SUECW4

Description:

LTUB60 ACC. SUR END COVER BS.