LAMPTUB 60 SUSPENDED TRACK

L61ST112MOOP930NB



LTUB60 SUT 1120 3300 WW OPAL BK

Description:

Lamptub 60 model from LAMP to be installed on a suspended rail. Made of recycled aluminium extrusion with circular section of 60mm and length of 1120mm, with opal polycarbonate diffuser. Model for MID-POWER LED, with colour temperature 3000K with CRI90. Built-in electronic ON/OFF control gear. With IP20, IK07 degree of protection. Insulation class II. Group 0 photobiological safety. Lifetime: 72.000h L80 B10. Compatible with Lamp Nomadic system. Available finishes: White (RAL 9010), Black (RAL 9011), Wellbeing and BeSocial palette.

Finish: Matte black RAL 9011

Dimensions: 1.127 x 67 x 80 mm

Weight: 2.730 g

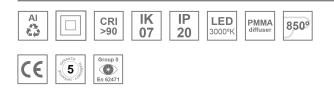
63

Installation: 3-Circuit track

TECHNICAL SPECIFICATIONS:

| Light output: | 2.060 lm | ⁰K : | 3000 |
|---------------|--------------------------|---------------|------------------|
| Plum: | 24,6W | CRI : | 90 |
| Efficacy: | 83,7 lm/w | R9 : | 64 |
| Туре: | MID POWER LED | MacAdam: | 3 |
| LED Lifetime: | 72.000 L80 B10 (Ta=25⁰C) | Power Supply: | 220-240V 50/60Hz |
| Power: | 21.6W | Gear: | Electronic |

Light output tolerance +/- 10%



CUSTOM MADE OPTIONS:



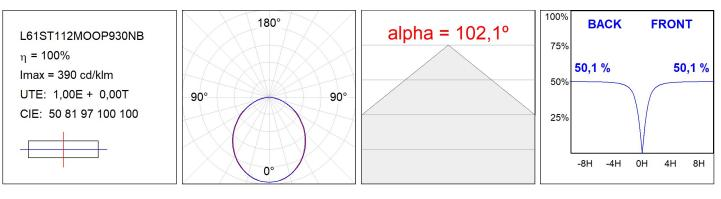
Worktitude for light

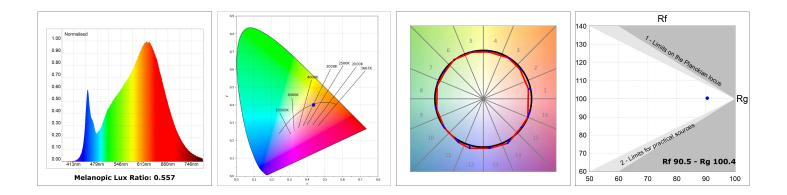
LAMPTUB 60 SUSPENDED TRACK

L61ST112MOOP930NB

LTUB60 SUT 1120 3300 WW OPAL BK

PHOTOMETRIC DATA :





LAMP reserves the right to change the technical specifications of their products. These changes will allow the continual improvement of the products and will also ensure the conformity to current legal changes. Updated information is always available in our website www.lamp.es

Worktitude for light

LAMPTUB 60 SUSPENDED TRACK

ACCESORIES :

Assembly



Product code: L6SUECB

Description: LTUB60 ACC. SUR END COVER BK.



Product code: L6SUECW

Description: LTUB60 ACC. SUR END COVER WH.

Worktitude for light



Product code: L6SUECW3

Description: LTUB60 ACC. SUR END COVER WE.



Product code: L6SUECW4

Description: LTUB60 ACC. SUR END COVER BS.