## LAMPTUB 60 SUSPENDED TRACK



## L61ST112MOOC9TWD4

## LTUB60 SUT 1120 3300 TW COMF DALI BS



## Description:

Lamptub 60 model from LAMP to be installed on a suspended rail. Made of recycled aluminium extrusion with circular section of 60mm and length of 1120mm, an opal comfort diffuser made of a translucent polycarbonate diffuser and an optical film to achieve a controlled light distribution and low UGR<19. Model for MID-POWER LED, with TW colour temperature with CRI90. Built-in electronic DALI control gear. With IP20, IK07 degree of protection. Insulation class II. Group 0 photobiological safety. Lifetime: 72.000h L80 B10. Compatible with Lamp Nomadic system. Available finishes: White (RAL 9010), Black (RAL 9011), Wellbeing and BeSocial palette.



Finish: Palette BE SOCIAL - 4 TEXTURED

1.127 x 67 x 80 mm Dimensions: Weight: 2.760 g

Installation: Suspended

## **TECHNICAL SPECIFICATIONS:**

Light output: 1.863 lm °K: TW Plum: 22,3W CRI: 90 Efficacy: 83,5 lm/w 3 MacAdam:

UGR: Power Supply: 220-240V 50/60Hz Type: MID POWER LED Gear: Adjustable DALI DT8

LED Lifetime: 50.000 L80 B10 (Ta=25°C)

18.5W Power:

## Light output tolerance +/- 10%

































# **CUSTOM MADE OPTIONS:**















## **LAMPTUB 60 SUSPENDED TRACK**



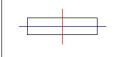
L61ST112MOOC9TWD4

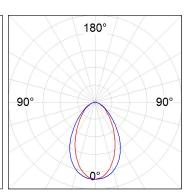
## LTUB60 SUT 1120 3300 TW COMF DALI BS


## **PHOTOMETRIC DATA:**

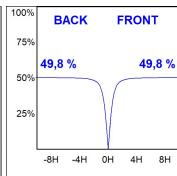
L61ST112MOOC9TWD4  $\eta$  = 100% Imax = 663 cd/klm UTE: 1,00C

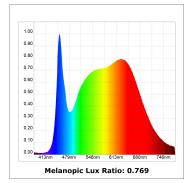
CIE: 66 90 99 100 100

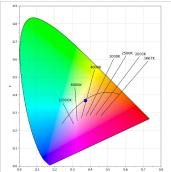


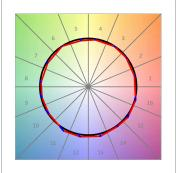


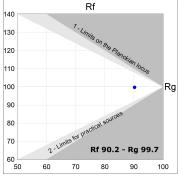












# **LAMPTUB 60 SUSPENDED TRACK**



# ACCESORIES:

# Assembly



Product code:

L6SUECB



LTUB60 ACC. SUR END COVER BK.



Product code:

L6SUECW



LTUB60 ACC. SUR END COVER WH.



Product code:

L6SUECW3

Description:

LTUB60 ACC. SUR END COVER WE.



Product code:

L6SUECW4

Description:

LTUB60 ACC. SUR END COVER BS.