
### **LAMPTUB 60 SUSPENDED TRACK**



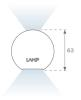
#### L61ST112MOIO940D3





### Description:

Lamptub 60 model from LAMP to be installed on a suspended rail. Made of recycled aluminium extrusion with circular section of 60mm and length of 1120mm. Direct-indirect light model with opal polycarbonate diffuser. Model for MID-POWER LED, with colour temperature 4000K with CRI90. Built-in electronic DALI control gear. With IP20, IK07 degree of protection. Insulation class II. Group 0 photobiological safety. Lifetime: 72.000h L80 B10. Compatible with Lamp Nomadic system. Available finishes: White (RAL 9010), Black (RAL 9011), Wellbeing and BeSocial palette.



Finish: Palette WELLBEING - 3 TEXTURED

1.127 x 67 x 80 mm Dimensions: Weight: 2.730 g

Installation: 3-Circuit track

### **TECHNICAL SPECIFICATIONS:**

Light output: 3.039 Im °K: 4000 Plum: 34,6W CRI: 90 Efficacy: 87,8 lm/w 70 R9: Type: MID POWER LED MacAdam: 3

LED Lifetime: 72.000 L80 B10 (Ta=25°C) Power Supply: 220-240V 50/60Hz Gear: Power: 30.1W Adjustable DALI

#### Light output tolerance +/- 10%



























# **CUSTOM MADE OPTIONS:**



















### **LAMPTUB 60 SUSPENDED TRACK**

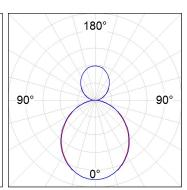


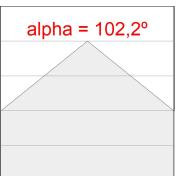
L61ST112MOIO940D3

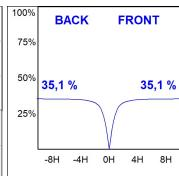
## LTUB60 SUT 1120 5000 NW D/I OPAL DALI WE

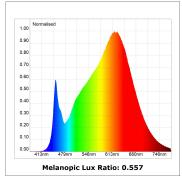
### **PHOTOMETRIC DATA:**

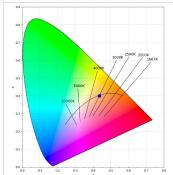
L61ST112MOIO940N3  $\eta$  = 100% lmax = 273 cd/klmUTE: 0,70E + 0,30T CIE: 50 81 97 70 100

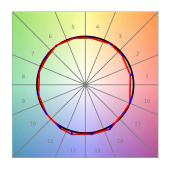














# **LAMPTUB 60 SUSPENDED TRACK**



# ACCESORIES:

# **Assembly**



Product code:

L6SUECB



LTUB60 ACC. SUR END COVER BK.



Product code:

L6SUECW



LTUB60 ACC. SUR END COVER WH.



Product code:

L6SUECW3

Description:

LTUB60 ACC. SUR END COVER WE.



Product code:

L6SUECW4

Description:

LTUB60 ACC. SUR END COVER BS.