#### **LAMPTUB 60 SUSPENDED TRACK**



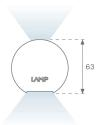
#### L61ST112MOIO927DB



## LTUB60 SUT 1120 4700 VWW D/I OPAL DA BK

#### Description:

Lamptub 60 model from LAMP to be installed on a suspended rail. Made of recycled aluminium extrusion with circular section of 60mm and length of 1120mm. Direct-indirect light model with opal polycarbonate diffuser. Model for MID-POWER LED, with colour temperature 2700K with CRI90. Built-in electronic DALI control gear. With IP20, IK07 degree of protection. Insulation class II. Group 0 photobiological safety. Lifetime: 72.000h L80 B10. Compatible with Lamp Nomadic system. Available finishes: White (RAL 9010), Black (RAL 9011), Wellbeing and BeSocial palette.



Finish: Matte black RAL 9011 Dimensions: 1.127 x 67 x 80 mm

Weight: 2.730 g

Installation: 3-Circuit track

#### **TECHNICAL SPECIFICATIONS:**

Light output: 2.798 lm °K: 2700 Plum: 34,6W CRI: 90 Efficacy: 80,9 lm/w R9: 57 Type: MID POWER LED MacAdam: 3

LED Lifetime: 72.000 L80 B10 (Ta=25°C) Power Supply: 220-240V 50/60Hz Gear: Power: 30.1W Adjustable DALI

# Light output tolerance +/- 10%



























### **CUSTOM MADE OPTIONS:**









Data according to regulations 2019/2020/EU and 2019/2015/EU













## **LAMPTUB 60 SUSPENDED TRACK**

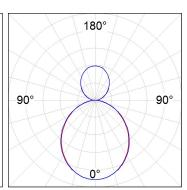


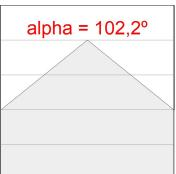
L61ST112MOIO927DB

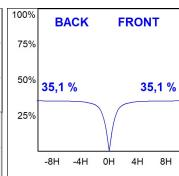
## LTUB60 SUT 1120 4700 VWW D/I OPAL DA BK

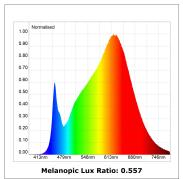
#### **PHOTOMETRIC DATA:**

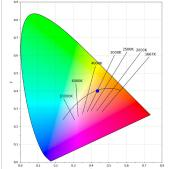
L61ST112MOIO927NB  $\eta$  = 100% lmax = 273 cd/klmUTE: 0,70E + 0,30T CIE: 50 81 97 70 100















## **LAMPTUB 60 SUSPENDED TRACK**



## ACCESORIES:

## Assembly



Product code:

L6SUECB



LTUB60 ACC. SUR END COVER BK.



Product code:

L6SUECW



LTUB60 ACC. SUR END COVER WH.



Product code:

L6SUECW3

Description:

LTUB60 ACC. SUR END COVER WE.



Product code:

L6SUECW4

Description:

LTUB60 ACC. SUR END COVER BS.