### **LAMPTUB 60 SUSPENDED TRACK**



### L61ST112LOOC940DB



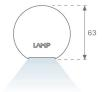
### LTUB60 SUT 1120 1800 NW COMF DALI BK

### Description:

Lamptub 60 model from LAMP to be installed on a suspended rail. Made of recycled aluminium extrusion with circular section of 60mm and length of 1120mm, an opal comfort diffuser made of a translucent polycarbonate diffuser and an optical film to achieve a controlled light distribution and low UGR<19. Model for MID-POWER LED, with colour temperature 4000K with CRI90. Built-in electronic DALI control gear. With IP20, IK07 degree of protection. Insulation class II. Group 0 photobiological safety. Lifetime: 72.000h L80 B10. Compatible with Lamp Nomadic system. Available finishes: White (RAL 9010), Black (RAL 9011), Wellbeing and BeSocial palette.

Finish: Matte black RAL 9011

**Dimensions:** 1.127 x 67 x 80 mm **Weight:** 2.730 g



## Installation: 3-Circuit track

### **TECHNICAL SPECIFICATIONS:**

 Light output:
 961 lm
 °K:
 4000

 Plum:
 12,5W
 CRI:
 90

 Efficacy:
 76,8 lm/w
 R9:
 70

 UGR:
 <19</td>
 MacAdam:
 3

 Type:
 MID POWER LED
 Power Supply:
 220-240V 50/60Hz

 LED Lifetime:
 72.000 L80 B10 (Ta=25°C)
 Gear:
 Adjustable DALI

Power: 10.6W

### Light output tolerance +/- 10%









## **CUSTOM MADE OPTIONS:**









Data according to regulations 2019/2020/EU and 2019/2015/EU













### **LAMPTUB 60 SUSPENDED TRACK**



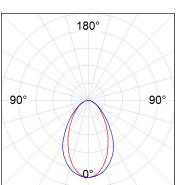
L61ST112LOOC940DB

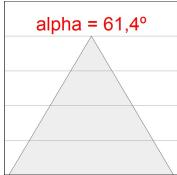
## LTUB60 SUT 1120 1800 NW COMF DALI BK

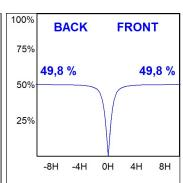
## **PHOTOMETRIC DATA:**

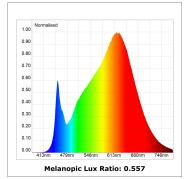
L61ST112LOOC940NB  $\eta$  = 100% Imax = 665 cd/klm UTE: 1,00C

CIE: 66 90 99 100 100















### **LAMPTUB 60 SUSPENDED TRACK**



# ACCESORIES:

## Assembly



Product code:

L6SUECB



LTUB60 ACC. SUR END COVER BK.



Product code:

L6SUECW



LTUB60 ACC. SUR END COVER WH.



Product code:

L6SUECW3

Description:

LTUB60 ACC. SUR END COVER WE.



Product code:

L6SUECW4

Description:

LTUB60 ACC. SUR END COVER BS.