LAMPTUB 60 SUSPENDED TRACK



L61ST112LOIP927N4

LTUB60 SUT 1120 3200 VWW D/I COMF BS

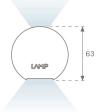


Description:

Lamptub 60 model from LAMP to be installed on a suspended rail. Made of recycled aluminium extrusion with circular section of 60mm and length of 1120mm. Direct-indirect light model with an opal comfort diffuser made of a translucent polycarbonate diffuser and an optical film to achieve a controlled light distribution and low UGR<16. Model for MID-POWER LED, with colour temperature 2700K with CRI90. Built-in electronic ON/OFF control gear. With IP20, IK07 degree of protection. Insulation class II. Group 0 photobiological safety. Lifetime: 72.000h L80 B10. Compatible with Lamp Nomadic system. Available finishes: White (RAL 9010), Black (RAL 9011), Wellbeing and BeSocial palette.

Finish: Palette BE SOCIAL - 4 TEXTURED

1.127 x 67 x 80 mm Dimensions: Weight: 2.730 g



Installation: 3-Circuit track

TECHNICAL SPECIFICATIONS:

Light output: 1.724 lm °K: 2700 Plum: 22,5W CRI: 90 Efficacy: 76,6 lm/w R9: 57 UGR: MacAdam: 3

Type: MID POWER LED Power Supply: 220-240V 50/60Hz

LED Lifetime: 72.000 L80 B10 (Ta=25°C) Gear: Electronic

Power:

Light output tolerance +/- 10%













CUSTOM MADE OPTIONS:





















LAMPTUB 60 SUSPENDED TRACK

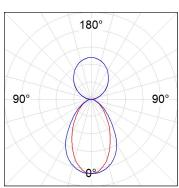



L61ST112LOIP927N4

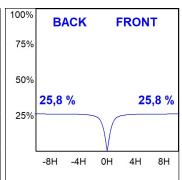
LTUB60 SUT 1120 3200 VWW D/I COMF BS

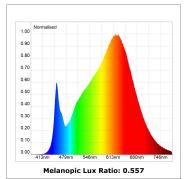
PHOTOMETRIC DATA:

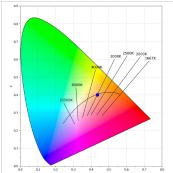
L61ST112LOIP927N4 η = 100% lmax = 341 cd/klmUTE: 0,52C + 0,49T CIE: 66 90 99 51 100

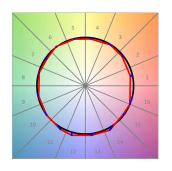














LAMPTUB 60 SUSPENDED TRACK



ACCESORIES:

Assembly



Product code:

L6SUECB



LTUB60 ACC. SUR END COVER BK.



Product code:

L6SUECW



LTUB60 ACC. SUR END COVER WH.



Product code:

L6SUECW3

Description:

LTUB60 ACC. SUR END COVER WE.



Product code:

L6SUECW4

Description:

LTUB60 ACC. SUR END COVER BS.