## **LAMPTUB 60 SUSPENDED TRACK**



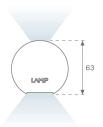
## L61ST112LOIO940NB



# LTUB60 SUT 1120 3300 NW D/I OPAL BK

## Description:

Lamptub 60 model from LAMP to be installed on a suspended rail. Made of recycled aluminium extrusion with circular section of 60mm and length of 1120mm. Direct-indirect light model with opal polycarbonate diffuser. Model for MID-POWER LED, with colour temperature 4000K with CRI90. Built-in electronic ON/OFF control gear. With IP20, IK07 degree of protection. Insulation class II. Group 0 photobiological safety. Lifetime: 72.000h L80 B10. Compatible with Lamp Nomadic system. Available finishes: White (RAL 9010), Black (RAL 9011), Wellbeing and BeSocial palette.



Finish: Matte black RAL 9011 Dimensions: 1.127 x 67 x 80 mm

Weight: 2.730 g

Installation: 3-Circuit track

## **TECHNICAL SPECIFICATIONS:**

Light output: 1.950 lm °K: 4000 Plum: 22,5W CRI: 90 Efficacy: 86,7 lm/w 70 R9: Type: MID POWER LED MacAdam: 3

LED Lifetime: 72.000 L80 B10 (Ta=25°C) Power Supply: 220-240V 50/60Hz

Gear: Power: 19.1W Electronic

## Light output tolerance +/- 10%

































## **CUSTOM MADE OPTIONS:**









Data according to regulations 2019/2020/EU and 2019/2015/EU













# **LAMPTUB 60 SUSPENDED TRACK**

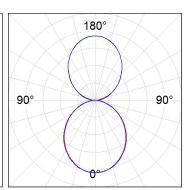


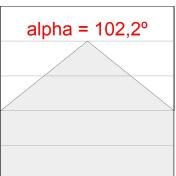
L61ST112LOIO940NB

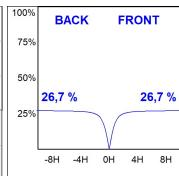
LTUB60 SUT 1120 3300 NW D/I OPAL BK

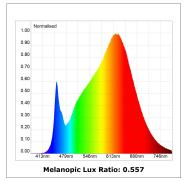
## **PHOTOMETRIC DATA:**

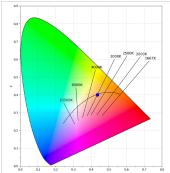
L61ST112LOIO940NB  $\eta$  = 100% Imax = 208 cd/klm UTE: 0,53E + 0,47T CIE: 50 81 98 53 100

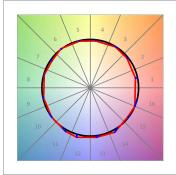














# **LAMPTUB 60 SUSPENDED TRACK**



# ACCESORIES:

# Assembly



Product code:

L6SUECB



LTUB60 ACC. SUR END COVER BK.



Product code:

L6SUECW



LTUB60 ACC. SUR END COVER WH.



Product code:

L6SUECW3

Description:

LTUB60 ACC. SUR END COVER WE.



Product code:

L6SUECW4

Description:

LTUB60 ACC. SUR END COVER BS.