LAMPTUB 60 SUSPENDED TRACK



L61ST084MOTE940D3



LTUB60 SUT 840 2200 9NW TECH DA WE

Description:

""""Luminaire to be installed on a suspended rail, model LAMPTUB 60 TECH by LAMP. Made of 80% recycled aluminium extrusion, with circular section of 60mm and length 840 mm, with matt black reflector ULTRA COMFORT and optics for light distribution control and low glare UGR<16. Model for MID-POWER LED, with colour temperature 4000K and CRI90. Built-in electronic DALI wiring. With IP20, IK07 degree of protection. Insulation class II. Photobiological safety group 0. Lifetime:50000 L90 B10 Available finishes: White (RAL 9010), Black (RAL 9011), Wellbeing and BeSocial palette. Compatible with Lamp Nomadic system. "" "



Finish: Palette WELLBEING - 3 TEXTURED

840 x 67 x 80 mm Dimensions:

Installation: Suspended

TECHNICAL SPECIFICATIONS:

Light output: 1.320 lm °K: 4000 Plum: 13,7W CRI: 90 Efficacy: 96,4 lm/w R9: 85 UGR: MacAdam: 3

Type: MID POWER LED Power Supply: 220-240V 50/60Hz LED Lifetime: 50.000 L90 B10 (Ta=25°C) Gear: Adjustable DALI

Power:

Light output tolerance +/- 10%

CUSTOM MADE OPTIONS:



















LAMPTUB 60 SUSPENDED TRACK

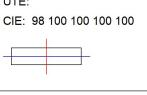


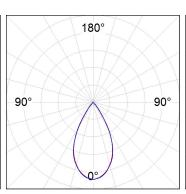
L61ST084MOTE940D3

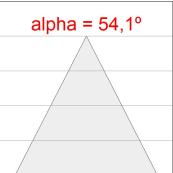
LTUB60 SUT 840 2200 9NW TECH DA WE

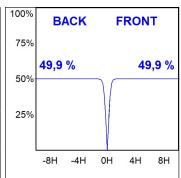
PHOTOMETRIC DATA:

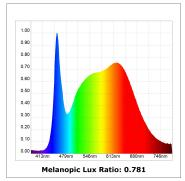
L61ST084MOTE940D3 η = 100% Imax = 1333 cd/klm UTE:

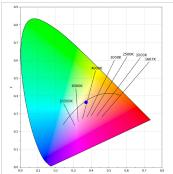


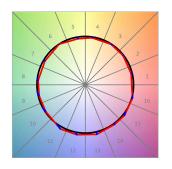


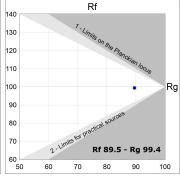












LAMPTUB 60 SUSPENDED TRACK



ACCESORIES:

Assembly



Product code:

L6SUECB



LTUB60 ACC. SUR END COVER BK.



Product code:

L6SUECW



LTUB60 ACC. SUR END COVER WH.



Product code:

L6SUECW3

Description:

LTUB60 ACC. SUR END COVER WE.



Product code:

L6SUECW4

Description:

LTUB60 ACC. SUR END COVER BS.