LAMPTUB 60 SUSPENDED TRACK



L61ST084MOOC9TWDB



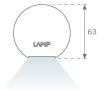
LTUB60 SUT 840 2400 TW COMF DALI BK

Description:

Lamptub 60 model from LAMP to be installed on a suspended rail. Made of recycled aluminium extrusion with circular section of 60mm and length of 840mm, an opal comfort diffuser made of a translucent polycarbonate diffuser and an optical film to achieve a controlled light distribution and low UGR<19. Model for MID-POWER LED, with TW colour temperature with CRI90. Built-in electronic DALI control gear. With IP20, IK07 degree of protection. Insulation class II. Group 0 photobiological safety. Lifetime: 72.000h L80 B10. Compatible with Lamp Nomadic system. Available finishes: White (RAL 9010), Black (RAL 9011), Wellbeing and BeSocial palette.

Finish: Matte black RAL 9011

Dimensions: 847 x 67 x 80 mm Weight: 2.140 g



Installation: Suspended

TECHNICAL SPECIFICATIONS:

Light output: 1.397 lm °K: TW Plum: 17,9W CRI: 90 Efficacy: 78 lm/w 3 MacAdam:

UGR: Power Supply: 220-240V 50/60Hz Type: MID POWER LED Gear: Adjustable DALI DT8

LED Lifetime: 50.000 L80 B10 (Ta=25°C)

13.9W Power:

Light output tolerance +/- 10%























CUSTOM MADE OPTIONS:









Data according to regulations 2019/2020/EU and 2019/2015/EU









LAMPTUB 60 SUSPENDED TRACK



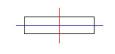
L61ST084MOOC9TWDB

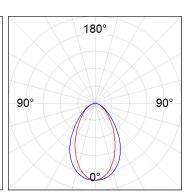
LTUB60 SUT 840 2400 TW COMF DALI BK


PHOTOMETRIC DATA:

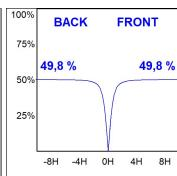
 $\label{eq:control_loss} L61ST084MOOC9TWDB $$\eta = 100\%$$ $$ \text{Imax} = 663 \text{ cd/klm}$$$ $$ \text{UTE: 1,00C}$$$

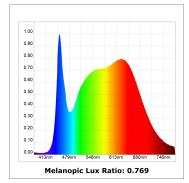
CIE: 66 90 99 100 100

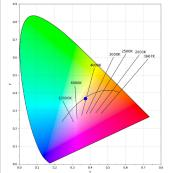


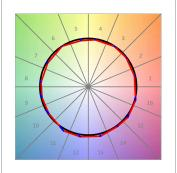


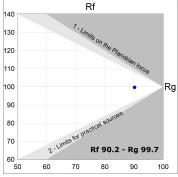












LAMPTUB 60 SUSPENDED TRACK



ACCESORIES:

Assembly



Product code:

L6SUECB



LTUB60 ACC. SUR END COVER BK.



Product code:

L6SUECW



LTUB60 ACC. SUR END COVER WH.



Product code:

L6SUECW3

Description:

LTUB60 ACC. SUR END COVER WE.



Product code:

L6SUECW4

Description:

LTUB60 ACC. SUR END COVER BS.