### **LAMPTUB 60 SUSPENDED TRACK**



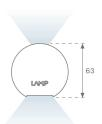
#### L61ST084MOIP940DB



### LTUB60 SUT 840 3700 NW D/I COMF DALI BK

### Description:

Lamptub 60 model from LAMP to be installed on a suspended rail. Made of recycled aluminium extrusion with circular section of 60mm and length of 840mm. Direct-indirect light model with an opal comfort diffuser made of a translucent polycarbonate diffuser and an optical film to achieve a controlled light distribution and low UGR<19. Model for MID-POWER LED, with colour temperature 4000K with CRI90. Built-in electronic DALI control gear. With IP20, IK07 degree of protection. Insulation class II. Group 0 photobiological safety. Lifetime: 72.000h L80 B10. Compatible with Lamp Nomadic system. Available finishes: White (RAL 9010), Black (RAL 9011), Wellbeing and BeSocial palette.



Finish: Matte black RAL 9011 Dimensions: 847 x 67 x 80 mm

Weight: 2.110 g

Installation: 3-Circuit track

### **TECHNICAL SPECIFICATIONS:**

Light output: 2.127 lm °K: 4000 Plum: 27,8W CRI: 90 Efficacy: 76,5 lm/w 70 R9: UGR: MacAdam: 3

Type: MID POWER LED Power Supply: 220-240V 50/60Hz LED Lifetime: 72.000 L80 B10 (Ta=25°C) Gear: Adjustable DALI

Power:

### Light output tolerance +/- 10%































## **CUSTOM MADE OPTIONS:**









Data according to regulations 2019/2020/EU and 2019/2015/EU













### **LAMPTUB 60 SUSPENDED TRACK**

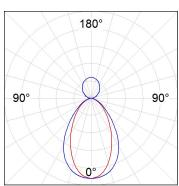


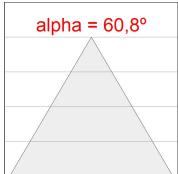
L61ST084MOIP940DB

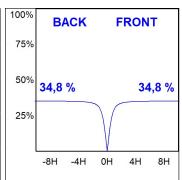
### LTUB60 SUT 840 3700 NW D/I COMF DALI BK

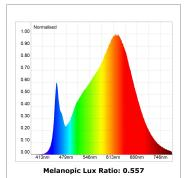
### **PHOTOMETRIC DATA:**

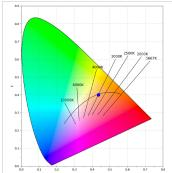
L61ST084MOIP940NB η = 100% Imax = 460 cd/klm UTE: 0,70B + 0,31T CIE: 72 96 100 69 100















### **LAMPTUB 60 SUSPENDED TRACK**



# ACCESORIES:

## Assembly



Product code:

L6SUECB



LTUB60 ACC. SUR END COVER BK.



Product code:

L6SUECW



LTUB60 ACC. SUR END COVER WH.



Product code:

L6SUECW3

Description:

LTUB60 ACC. SUR END COVER WE.



Product code:

L6SUECW4

Description:

LTUB60 ACC. SUR END COVER BS.