LAMPTUB 60 SUSPENDED TRACK



L61ST084MOIP930D4



LTUB60 SUT 840 3500 WW D/I COMF DALI BS

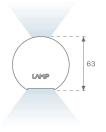
Description:

Lamptub 60 model from LAMP to be installed on a suspended rail. Made of recycled aluminium extrusion with circular section of 60mm and length of 840mm. Direct-indirect light model with an opal comfort diffuser made of a translucent polycarbonate diffuser and an optical film to achieve a controlled light distribution and low UGR<19. Model for MID-POWER LED, with colour temperature 3000K with CRI90. Built-in electronic DALI control gear. With IP20, IK07 degree of protection. Insulation class II. Group 0 photobiological safety. Lifetime: 72.000h L80 B10. Compatible with Lamp Nomadic system. Available finishes: White (RAL 9010), Black (RAL 9011), Wellbeing and BeSocial palette.

Finish: Palette BE SOCIAL - 4 TEXTURED

Dimensions: 847 x 67 x 80 mm Weight: 2.110 g

Installation: 3-Circuit track



TECHNICAL SPECIFICATIONS:

Light output: 2.061 lm °K: 3000 Plum: 27,8W CRI: 90 Efficacy: 74,1 lm/w 64 R9: UGR: <19 MacAdam: 3

Type: MID POWER LED Power Supply: 220-240V 50/60Hz LED Lifetime: 72.000 L80 B10 (Ta=25°C) Gear: Adjustable DALI

Power:

Light output tolerance +/- 10%













CUSTOM MADE OPTIONS:









Data according to regulations 2019/2020/EU and 2019/2015/EU













LAMPTUB 60 SUSPENDED TRACK

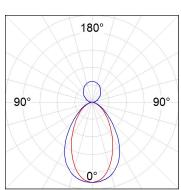


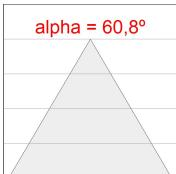
L61ST084MOIP930D4

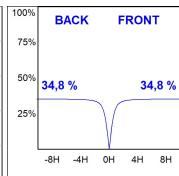
LTUB60 SUT 840 3500 WW D/I COMF DALI BS

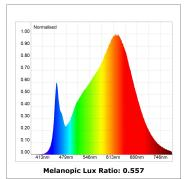
PHOTOMETRIC DATA:

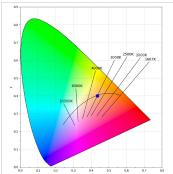
L61ST084MOIP930N4 η = 100% Imax = 460 cd/klm UTE: 0,70B + 0,31T CIE: 72 96 100 69 100

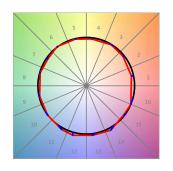














Data according to regulations 2019/2020/EU and 2019/2015/EU

LAMPTUB 60 SUSPENDED TRACK



ACCESORIES:

Assembly



Product code:

L6SUECB



LTUB60 ACC. SUR END COVER BK.



Product code:

L6SUECW



LTUB60 ACC. SUR END COVER WH.



Product code:

L6SUECW3

Description:

LTUB60 ACC. SUR END COVER WE.



Product code:

L6SUECW4

Description:

LTUB60 ACC. SUR END COVER BS.