### **LAMPTUB 60 SUSPENDED TRACK**



#### L61ST084LOOP940DB



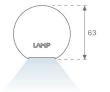
#### LTUB60 SUT 840 1300 NW OPAL DALI BK

#### Description:

Lamptub 60 model from LAMP to be installed on a suspended rail. Made of recycled aluminium extrusion with circular section of 60mm and length of 840mm, with opal polycarbonate diffuser. Model for MID-POWER LED, with colour temperature 4000K with CRI90. Built-in electronic DALI control gear. With IP20, IK07 degree of protection. Insulation class II. Group 0 photobiological safety. Lifetime: 72.000h L80 B10. Compatible with Lamp Nomadic system. Available finishes: White (RAL 9010), Black (RAL 9011), Wellbeing and BeSocial palette.

Finish: Matte black RAL 9011

Dimensions: 847 x 67 x 80 mm Weight: 2.110 g



# Installation: 3-Circuit track

#### **TECHNICAL SPECIFICATIONS:**

Light output: 778 lm °K: 4000 Plum: 10W CRI: 90 Efficacy: 77,8 lm/w 70 R9: Type: MID POWER LED MacAdam: 3

LED Lifetime: 72.000 L80 B10 (Ta=25°C) Power Supply: 220-240V 50/60Hz Gear: Power: 8.5W Adjustable DALI

# Light output tolerance +/- 10%













## **CUSTOM MADE OPTIONS:**









Data according to regulations 2019/2020/EU and 2019/2015/EU













## **LAMPTUB 60 SUSPENDED TRACK**

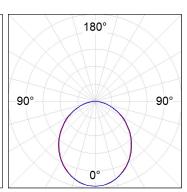


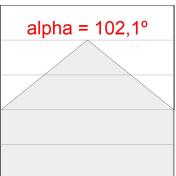
L61ST084LOOP940DB

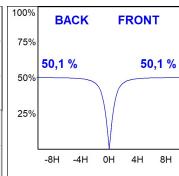
## LTUB60 SUT 840 1300 NW OPAL DALI BK

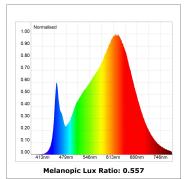
### **PHOTOMETRIC DATA:**

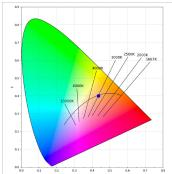
L61ST084LOOP940NB  $\eta$  = 100% lmax = 390 cd/klmUTE: 1,00E + 0,00T CIE: 50 81 97 100 100

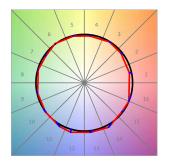


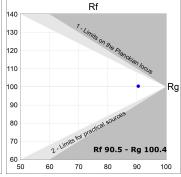












## **LAMPTUB 60 SUSPENDED TRACK**



## ACCESORIES:

## Assembly



Product code:

L6SUECB



LTUB60 ACC. SUR END COVER BK.



Product code:

L6SUECW



LTUB60 ACC. SUR END COVER WH.



Product code:

L6SUECW3

Description:

LTUB60 ACC. SUR END COVER WE.



Product code:

L6SUECW4

Description:

LTUB60 ACC. SUR END COVER BS.