## LAMPTUB 60 SURF. CEILING ROSE



## L61SS168MOOC930DW

## LTUB60 SU SF 1680 4900 WW COMF DALI WH



## Description:

Surface mounted luminaire Lamptub 60 from LAMP. Made of recycled aluminium extrusion with circular section of 60mm and length of 1680mm, an opal comfort diffuser made of a translucent polycarbonate diffuser and an optical film to achieve a controlled light distribution and low UGR<19. Model for MID-POWER LED, with colour temperature 3000K with CRI90. Built-in electronic DALI control gear. With IP40, IK07 degree of protection. Insulation class I / II. Group 0 photobiological safety. Lifetime: 72.000h L80 B10. Compatible with Lamp Nomadic system. Available finishes: White (RAL 9010), Black (RAL 9011), Wellbeing and BeSocial palette.



Finish: Matte white RAL 9010

Installation: Suspended

## **TECHNICAL SPECIFICATIONS:**

Light output: 2.860 lm °K: 3000 Plum: 34,7W CRI: 90 Efficacy: 82,4 lm/w 64 R9: UGR: <19 MacAdam: 3

Type: MID POWER LED Power Supply: 220-240V 50/60Hz LED Lifetime: 72.000 L80 B10 (Ta=25°C) Gear: Adjustable DALI

Power:

## Light output tolerance +/- 10%



CLASE























# **CUSTOM MADE OPTIONS:**



















## LAMPTUB 60 SURF. CEILING ROSE



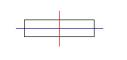
L61SS168MOOC930DW

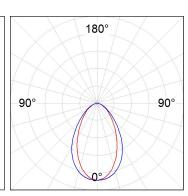
# LTUB60 SU SF 1680 4900 WW COMF DALI WH


## **PHOTOMETRIC DATA:**

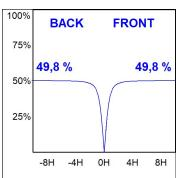
L61SS168MOOC930NW  $\eta$  = 100% Imax = 663 cd/klm UTE: 1,00C

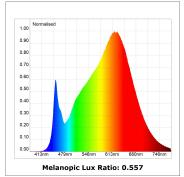
CIE: 66 90 99 100 100

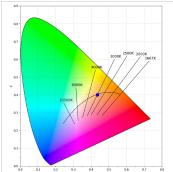


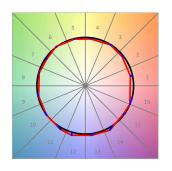














# **LAMPTUB 60 SURF. CEILING ROSE**



# ACCESORIES:

## Assembly



Product code:

L6SUECB L



LTUB60 ACC. SUR END COVER BK.



Product code:

L6SUECW

Description:

LTUB60 ACC. SUR END COVER WH.



Product code:

L6SUECW3

Description:

LTUB60 ACC. SUR END COVER WE.



Product code:

L6SUECW4

Description:

LTUB60 ACC. SUR END COVER BS.