LAMPTUB 60 SURF. CEILING ROSE



L61SS168MOOC927D3

LTUB60 SU SF 1680 4800 VWW COMF DALI WE



Description:

Surface mounted luminaire Lamptub 60 from LAMP. Made of recycled aluminium extrusion with circular section of 60mm and length of 1680mm, an opal comfort diffuser made of a translucent polycarbonate diffuser and an optical film to achieve a controlled light distribution and low UGR<19. Model for MID-POWER LED, with colour temperature 2700K with CRI90. Built-in electronic DALI control gear. With IP40, IK07 degree of protection. Insulation class I / II. Group 0 photobiological safety. Lifetime: 72.000h L80 B10. Compatible with Lamp Nomadic system. Available finishes: White (RAL 9010), Black (RAL 9011), Wellbeing and BeSocial palette.



Palette WELLBEING - 3 TEXTURED Finish:

Installation: Suspended

TECHNICAL SPECIFICATIONS:

Light output: 2.717 lm °K: 2700 Plum: 34,7W CRI: 90 Efficacy: 78,3 lm/w R9: 57 UGR: MacAdam: 3

Type: MID POWER LED Power Supply: 220-240V 50/60Hz LED Lifetime: 72.000 L80 B10 (Ta=25°C) Gear: Adjustable DALI

30.3W Power:

Light output tolerance +/- 10%



CLASE









































22-04-2025

LAMPTUB 60 SURF. CEILING ROSE

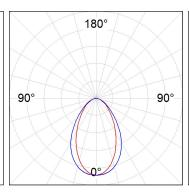



L61SS168MOOC927D3

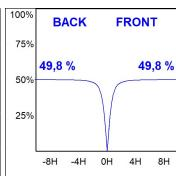
LTUB60 SU SF 1680 4800 VWW COMF DALI WE

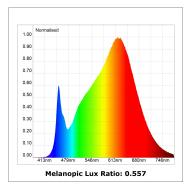
PHOTOMETRIC DATA:

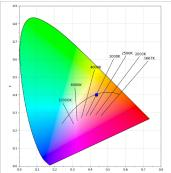
L61SS168MOOC927N3 η = 100% Imax = 663 cd/klm UTE: 1,00C CIE: 66 90 99 100 100

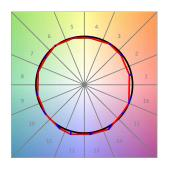














LAMPTUB 60 SURF. CEILING ROSE



ACCESORIES:

Assembly



Product code:

L6SUECB L



LTUB60 ACC. SUR END COVER BK.



Product code:

L6SUECW

Description:

LTUB60 ACC. SUR END COVER WH.



Product code:

L6SUECW3

Description:

LTUB60 ACC. SUR END COVER WE.



Product code:

L6SUECW4

Description:

LTUB60 ACC. SUR END COVER BS.