## LAMPTUB 60 SURF. CEILING ROSE



## L61SS112LOOP927N4



## LTUB60 SU SF 1120 1700 VWW OPAL BS

## Description:

Surface mounted luminaire Lamptub 60 from LAMP. Made of recycled aluminium extrusion with circular section of 60mm and length of 1120mm, with opal polycarbonate diffuser. Model for MID-POWER LED, with colour temperature 2700K with CRI90. Built-in electronic ON/OFF control gear. With IP40, IK07 degree of protection. Insulation class I / II. Group 0 photobiological safety. Lifetime: 72.000h L80 B10. Compatible with Lamp Nomadic system. Available finishes: White (RAL 9010), Black (RAL 9011), Wellbeing and BeSocial palette.



Palette BE SOCIAL - 4 TEXTURED Finish:

Installation: Suspended

## **TECHNICAL SPECIFICATIONS:**

Light output: 955 lm °K: 2700 Plum: 12,9W CRI: 90 Efficacy: 74 lm/w R9: 57 Type: MID POWER LED MacAdam: 3

LED Lifetime: 72.000 L80 B10 (Ta=25°C) Power Supply: 220-240V 50/60Hz

Gear: Power: 10.6W Electronic

# Light output tolerance +/- 10%



CLASE

























**CUSTOM MADE OPTIONS:** 









LAMP reserves the right to change the technical specifications of their products. These changes will allow the continual improvement of the products and will also ensure the conformity to current legal







changes. Updated information is always available in our website www.lamp.es

# LAMPTUB 60 SURF. CEILING ROSE

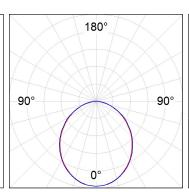



L61SS112LOOP927N4

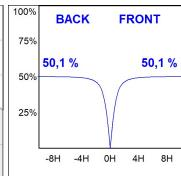
LTUB60 SU SF 1120 1700 VWW OPAL BS

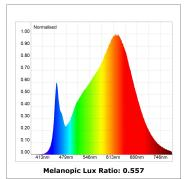
# **PHOTOMETRIC DATA:**

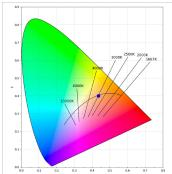
L61SS112LOOP927N4  $\eta$  = 100% lmax = 390 cd/klmUTE: 1,00E + 0,00T CIE: 50 81 97 100 100















# **LAMPTUB 60 SURF. CEILING ROSE**



# ACCESORIES:

# Assembly



Product code:

L6SUECB L



LTUB60 ACC. SUR END COVER BK.



Product code:

L6SUECW

Description:

LTUB60 ACC. SUR END COVER WH.



Product code:

L6SUECW3

Description:

LTUB60 ACC. SUR END COVER WE.



Product code:

L6SUECW4

Description:

LTUB60 ACC. SUR END COVER BS.