LAMPTUB 60 SURF. CEILING ROSE



L61SS084MOTE940DB

- LTUB60 SU SF 840 2200 9NW TECH DA BK



Description:

"""""Surface-mounted luminaire, model LAMPTUB 60 TECH by LAMP. Made of 80% recycled aluminium extrusion, with circular section of 60mm and length 840 mm, with matt black reflector ULTRA COMFORT and optics for light distribution control and low glare UGR<16. Model for MID-POWER LED, with colour temperature 4000K and CRI90. Built-in electronic DALI wiring. With IP20, IK07 degree of protection. Insulation class I/II. Photobiological safety group 0. Lifetime:50000 L90 B10 Available finishes: White (RAL 9010), Black (RAL 9011), Wellbeing and BeSocial palette.""" "



Finish: Matte black RAL 9011 **Dimensions:** 840 x 67 x 80 mm

Installation: Suspended

TECHNICAL SPECIFICATIONS:

 Light output:
 1.320 lm
 °K:
 4000

 Plum:
 13,7W
 CRI:
 90

 Efficacy:
 96,4 lm/w
 R9:
 85

 UGR:
 <16</td>
 MacAdam:
 3

 Type:
 MID POWER LED
 Power Supply:
 220-240V 50/60Hz

 LED Lifetime:
 50.000 L90 B10 (Ta=25°C)
 Gear:
 Adjustable DALI

Power: 11W

Light output tolerance +/- 10%

CUSTOM MADE OPTIONS:



















LAMPTUB 60 SURF. CEILING ROSE



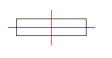
L61SS084MOTE940DB

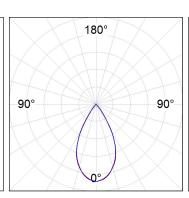
LTUB60 SU SF 840 2200 9NW TECH DA BK

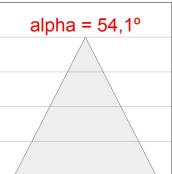
PHOTOMETRIC DATA:

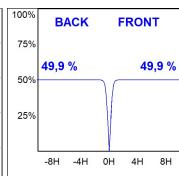
L61SS084MOTE940DB η = 100% Imax = 1333 cd/klm UTE:

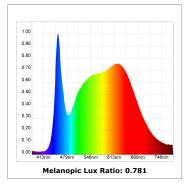
CIE: 98 100 100 100 100

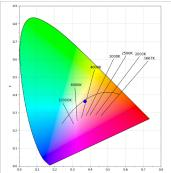


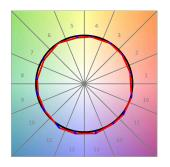


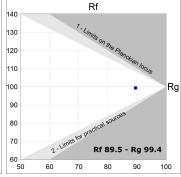












LAMPTUB 60 SURF. CEILING ROSE



ACCESORIES:

Assembly



Product code:

L6SUECB



LTUB60 ACC. SUR END COVER BK.



Product code:

L6SUECW



LTUB60 ACC. SUR END COVER WH.



Product code:

L6SUECW3

Description:

LTUB60 ACC. SUR END COVER WE.



Product code:

L6SUECW4

Description:

LTUB60 ACC. SUR END COVER BS.