LAMPTUB 60 SUSP. CEILING ROSE



L61SE168MOOC9TWDB

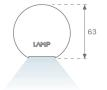


LTUB60 SU RE 1680 4900 TW COMF DALI BK

Description:

Surface mounted luminaire Lamptub 60 from LAMP. Made of recycled aluminium extrusion with circular section of 60mm and length of 1680mm, an opal comfort diffuser made of a translucent polycarbonate diffuser and an optical film to achieve a controlled light distribution and low UGR<19. Model for MID-POWER LED, with TW colour temperature with CRI90. Built-in electronic DALI control gear. With IP40, IK07 degree of protection. Insulation class I / II. Group 0 photobiological safety. Lifetime: 72.000h L80 B10. Compatible with Lamp Nomadic system. Available finishes: White (RAL 9010), Black (RAL 9011), Wellbeing and BeSocial palette.

Finish: Matte black RAL 9011 Dimensions: 1.687 x 67 x 80 mm



Installation: Suspended

TECHNICAL SPECIFICATIONS:

Light output: 2.794 lm °K: TW Plum: 30,7W CRI: 90 Efficacy: 91 lm/w 3 MacAdam:

UGR: MID POWER LED

LED Lifetime: 50.000 L80 B10 (Ta=25°C)

27.7W Power:

Light output tolerance +/- 10%



Type:















CUSTOM MADE OPTIONS:









Data according to regulations 2019/2020/EU and 2019/2015/EU











Power Supply:

Gear:

220-240V 50/60Hz

Adjustable DALI DT8

LAMPTUB 60 SUSP. CEILING ROSE



L61SE168MOOC9TWDB

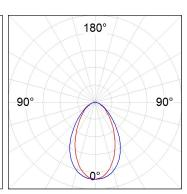
LTUB60 SU RE 1680 4900 TW COMF DALI BK


PHOTOMETRIC DATA:

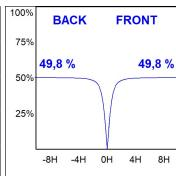
L61SE168MOOC9TWDB $\eta = 100\%$ $Imax = 663 \ cd/kIm$ $UTE: \ 1,00C$

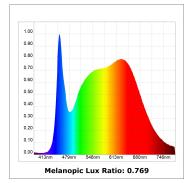
CIE: 66 90 99 100 100

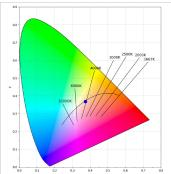


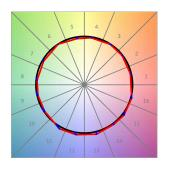


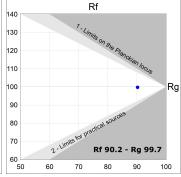












Data according to regulations 2019/2020/EU and 2019/2015/EU

LAMPTUB 60 SUSP. CEILING ROSE



ACCESORIES:

Assembly



Product code:

L6SUECB



LTUB60 ACC. SUR END COVER BK.



Product code:

L6SUECW



LTUB60 ACC. SUR END COVER WH.



Product code:

L6SUECW3

Description:

LTUB60 ACC. SUR END COVER WE.



Product code:

L6SUECW4

Description:

LTUB60 ACC. SUR END COVER BS.