### LAMPTUB 60 SUSP. CEILING ROSE



### L61SE168LOIO930D3

### LTUB60 SU RE 1680 4900 WW D/I OP DALI WE



### Description:

Surface mounted luminaire Lamptub 60 from LAMP. Made of recycled aluminium extrusion with circular section of 60mm and length of 1680mm. Direct-indirect light model with opal polycarbonate diffuser. Model for MID-POWER LED, with colour temperature 3000K with CRI90. Built-in electronic DALI control gear. With IP40, IK07 degree of protection. Insulation class I / II. Group 0 photobiological safety. Lifetime: 72.000h L80 B10. Compatible with Lamp Nomadic system. Available finishes: White (RAL 9010), Black (RAL 9011), Wellbeing and BeSocial palette.



Palette WELLBEING - 3 TEXTURED Finish:

Installation: Suspended

### **TECHNICAL SPECIFICATIONS:**

Light output: 2.897 lm °K: 3000 Plum: 35,5W CRI: 90 Efficacy: 81,6 lm/w 64 R9: Type: MID POWER LED MacAdam: 3

LED Lifetime: 72.000 L80 B10 (Ta=25°C) Power Supply: 220-240V 50/60Hz Gear: Power: 30.3W Adjustable DALI

### Light output tolerance +/- 10%

















850°









### **CUSTOM MADE OPTIONS:**



















### LAMPTUB 60 SUSP. CEILING ROSE

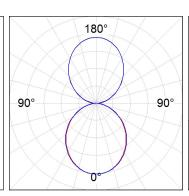



L61SE168LOIO930D3

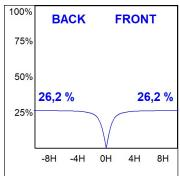
### LTUB60 SU RE 1680 4900 WW D/I OP DALI WE

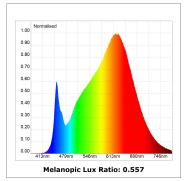
### **PHOTOMETRIC DATA:**

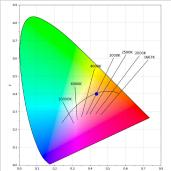
L61SE168LOIO930N3  $\eta$  = 100% Imax = 203 cd/kIm UTE: 0,52E + 0,48T CIE: 50 81 98 52 100















## LAMPTUB 60 SUSP. CEILING ROSE



# ACCESORIES:

# Assembly



Product code:

L6SUECB



LTUB60 ACC. SUR END COVER BK.



Product code:

L6SUECW

Description:

LTUB60 ACC. SUR END COVER WH.



Product code:

L6SUECW3

Description:

LTUB60 ACC. SUR END COVER WE.



Product code:

L6SUECW4

Description:

LTUB60 ACC. SUR END COVER BS.