LAMPTUB 60 SUSP. CEILING ROSE



L61SE112MOTE940N3

LTUB60 SU RE 1120 2960 9NW TECH WE



Description:

""""""""Surface-mounted luminaire, model LAMPTUB 60 TECH by LAMP. Made of 80% recycled aluminium extrusion, with circular section of 60mm and length 1120 mm, with matt black reflector ULTRA COMFORT and optics for light distribution control and low glare UGR<16. Model for MID-POWER LED, with colour temperature 4000K and CRI90. Built-in electronic wiring. With IP20, IK07 degree of protection. Insulation class I/II. Photobiological safety group 0. Lifetime:50000 L90 B10 Available finishes: White (RAL 9010), Black (RAL 9011), Wellbeing and BeSocial palette.""" "



Finish: Palette WELLBEING - 3 TEXTURED

1.120 x 67 x 80 mm Dimensions:

Installation: Suspended

TECHNICAL SPECIFICATIONS:

Light output: 1.760 lm °K: 4000 Plum: 17,8W CRI: 90 Efficacy: 98,9 lm/w R9: 85 UGR: MacAdam: 3

Type: MID POWER LED Power Supply: 220-240V 50/60Hz

LED Lifetime: 50.000 L90 B10 (Ta=25°C)

14W Power:

Light output tolerance +/- 10%

CUSTOM MADE OPTIONS:



















Gear:

Electronic

LAMPTUB 60 SUSP. CEILING ROSE

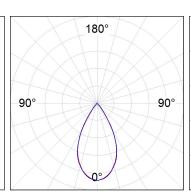


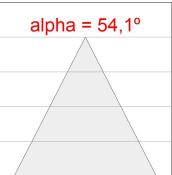
L61SE112MOTE940N3

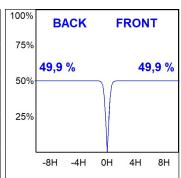
LTUB60 SU RE 1120 2960 9NW TECH WE

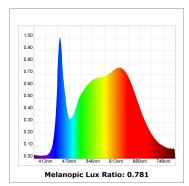
PHOTOMETRIC DATA:

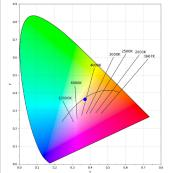
 $\begin{array}{l} \text{L61SE112MOTE940N3} \\ \eta = 100\% \\ \text{Imax} = 1333 \text{ cd/klm} \\ \text{UTE:} \\ \text{CIE: } 98\ 100\ 100\ 100\ 100 \end{array}$

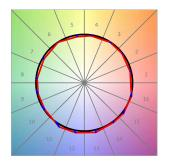


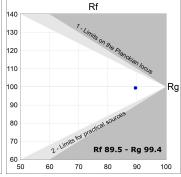












Data according to regulations 2019/2020/EU and 2019/2015/EU

LAMPTUB 60 SUSP. CEILING ROSE



ACCESORIES:

Assembly



Product code:

L6SUECB



LTUB60 ACC. SUR END COVER BK.



Product code:

L6SUECW

Description:

LTUB60 ACC. SUR END COVER WH.



Product code:

L6SUECW3

Description:

LTUB60 ACC. SUR END COVER WE.



Product code:

L6SUECW4

Description:

LTUB60 ACC. SUR END COVER BS.