## LAMPTUB 60 SUSP. CEILING ROSE



### L61SE112MOOC940D4

- LTUB60 SU RE 1120 3500 NW COMF DALI BS



### Description:

Surface mounted luminaire Lamptub 60 from LAMP. Made of recycled aluminium extrusion with circular section of 60mm and length of 1120mm, an opal comfort diffuser made of a translucent polycarbonate diffuser and an optical film to achieve a controlled light distribution and low UGR<19. Model for MID-POWER LED, with colour temperature 4000K with CRI90. Built-in electronic DALI control gear. With IP40, IK07 degree of protection. Insulation class I / II. Group 0 photobiological safety. Lifetime: 72.000h L80 B10. Compatible with Lamp Nomadic system. Available finishes: White (RAL 9010), Black (RAL 9011), Wellbeing and BeSocial palette.



Finish: Palette BE SOCIAL - 4 TEXTURED

Installation: Suspended

### **TECHNICAL SPECIFICATIONS:**

Light output: 1.967 lm °K: 4000 Plum: 25,4W CRI: 90 Efficacy: 77,4 lm/w 70 R9: UGR: <19 MacAdam: 3

 Type:
 MID POWER LED
 Power Supply:
 220-240V 50/60Hz

 LED Lifetime:
 72.000 L80 B10 (Ta=25°C)
 Gear:
 Adjustable DALI

**Power:** 21.6W

# Light output tolerance +/- 10%

















850°



## **CUSTOM MADE OPTIONS:**



















## LAMPTUB 60 SUSP. CEILING ROSE

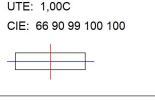


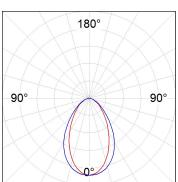
L61SE112MOOC940D4

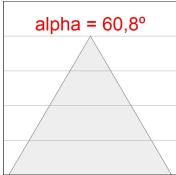
## LTUB60 SU RE 1120 3500 NW COMF DALI BS

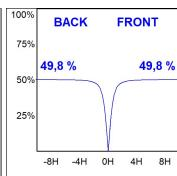
## **PHOTOMETRIC DATA:**

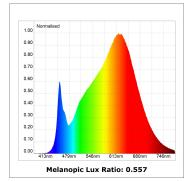
L61SE112MOOC940N4  $\eta$  = 100% Imax = 663 cd/klm UTE: 1,00C

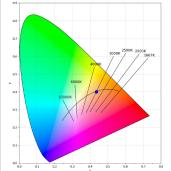
















## LAMPTUB 60 SUSP. CEILING ROSE



# ACCESORIES:

# Assembly



Product code:

L6SUECB



LTUB60 ACC. SUR END COVER BK.



Product code:

L6SUECW

Description:

LTUB60 ACC. SUR END COVER WH.



Product code:

L6SUECW3

Description:

LTUB60 ACC. SUR END COVER WE.



Product code:

L6SUECW4

Description:

LTUB60 ACC. SUR END COVER BS.