## LAMPTUB 60 SUSP. CEILING ROSE



## L61SE084MOTE930N4

## - LTUB60 SU RE 840 2200 9WW TECH BS



## Description:

"""""Surface-mounted luminaire, model LAMPTUB 60 TECH by LAMP. Made of 80% recycled aluminium extrusion, with circular section of 60mm and length 840 mm, with matt black reflector ULTRA COMFORT and optics for light distribution control and low glare UGR<16. Model for MID-POWER LED, with colour temperature 3000K and CRI90. Built-in electronic wiring. With IP20, IK07 degree of protection. Insulation class I/II. Photobiological safety group 0. Lifetime:50000 L90 B10 Available finishes: White (RAL 9010), Black (RAL 9011), Wellbeing and BeSocial palette.""" "



Finish: Palette BE SOCIAL - 4 TEXTURED

Dimensions: 840 x 67 x 80 mm

Installation: Suspended

## **TECHNICAL SPECIFICATIONS:**

 Light output:
 1.260 lm
 °K:
 3000

 Plum:
 13,7W
 CRI:
 90

 Efficacy:
 92 lm/w
 R9:
 61

 UGR:
 <16</td>
 MacAdam:
 3

Type: MID POWER LED Power Supply: 220-240V 50/60Hz

**LED Lifetime:** 50.000 L90 B10 (Ta=25°C)

Power: 11W

Light output tolerance +/- 10%

# **CUSTOM MADE OPTIONS:**



















Gear:

Electronic

## LAMPTUB 60 SUSP. CEILING ROSE

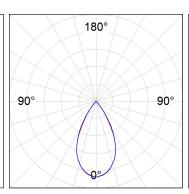



L61SE084MOTE930N4

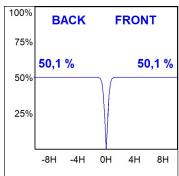
## LTUB60 SU RE 840 2200 9WW TECH BS

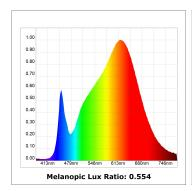
## **PHOTOMETRIC DATA:**

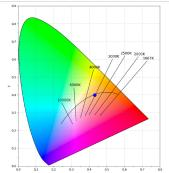
L61SE084MOTE930N4  $\eta$  = 100% lmax = 1305 cd/klmUTE: CIE: 98 100 100 100 100

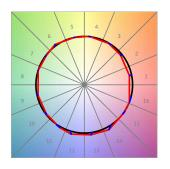


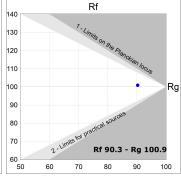












## LAMPTUB 60 SUSP. CEILING ROSE



# ACCESORIES:

## **Assembly**



Product code:

L6SUECB



LTUB60 ACC. SUR END COVER BK.



Product code:

L6SUECW

Description:

LTUB60 ACC. SUR END COVER WH.



Product code:

L6SUECW3

Description:

LTUB60 ACC. SUR END COVER WE.



Product code:

L6SUECW4

Description:

LTUB60 ACC. SUR END COVER BS.