LAMPTUB 60 SUSP. CEILING ROSE



L61SE084MOTE930D3

- LTUB60 SU RE 840 2200 9WW TECH DA WE



Description:

"""""Surface-mounted luminaire, model LAMPTUB 60 TECH by LAMP. Made of 80% recycled aluminium extrusion, with circular section of 60mm and length 840 mm, with matt black reflector ULTRA COMFORT and optics for light distribution control and low glare UGR<16. Model for MID-POWER LED, with colour temperature 3000K and CRI90. Built-in electronic DALI wiring. With IP20, IK07 degree of protection. Insulation class I/II. Photobiological safety group 0. Lifetime:50000 L90 B10 Available finishes: White (RAL 9010), Black (RAL 9011), Wellbeing and BeSocial palette.""" "



Finish: Palette WELLBEING - 3 TEXTURED

Dimensions: 840 x 67 x 80 mm

Installation: Suspended

TECHNICAL SPECIFICATIONS:

 Light output:
 1.260 lm
 °K:
 3000

 Plum:
 13,7W
 CRI:
 90

 Efficacy:
 92 lm/w
 R9:
 61

 UGR:
 <16</td>
 MacAdam:
 3

 Type:
 MID POWER LED
 Power Supply:
 220-240V 50/60Hz

 LED Lifetime:
 50.000 L90 B10 (Ta=25°C)
 Gear:
 Adjustable DALI

Power: 11W

Light output tolerance +/- 10%

CUSTOM MADE OPTIONS:



















LAMPTUB 60 SUSP. CEILING ROSE

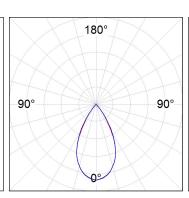


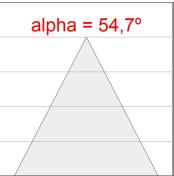
L61SE084MOTE930D3

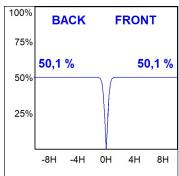
LTUB60 SU RE 840 2200 9WW TECH DA WE

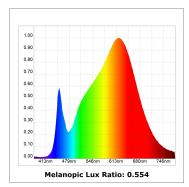
PHOTOMETRIC DATA:

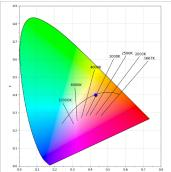
L61SE084MOTE930D3 η = 100% lmax = 1305 cd/klmUTE: CIE: 98 100 100 100 100

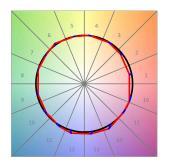


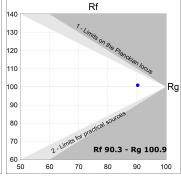












LAMPTUB 60 SUSP. CEILING ROSE



ACCESORIES:

Assembly



Product code:

L6SUECB



LTUB60 ACC. SUR END COVER BK.



Product code:

L6SUECW

Description:

LTUB60 ACC. SUR END COVER WH.



Product code:

L6SUECW3

Description:

LTUB60 ACC. SUR END COVER WE.



Product code:

L6SUECW4

Description:

LTUB60 ACC. SUR END COVER BS.