LAMPTUB 60 SUSP. CEILING ROSE



L61SE084MOOC9TWDB



LTUB60 SU RE 840 2400 TW COMF DALI BK

Description:

Surface mounted luminaire Lamptub 60 from LAMP. Made of recycled aluminium extrusion with circular section of 60mm and length of 840mm. Direct-indirect light model with opal comfort diffuser made of a translucent polycarbonate diffuser and an optical film to achieve a controlled light distribution and low UGR<19. Model for MID-POWER LED, with TW colour temperature with CRI90. Built-in electronic DALI control gear. With IP40, IK07 degree of protection. Insulation class I / II. Group 0 photobiological safety. Lifetime: 72.000h L80 B10. Compatible with Lamp Nomadic system. Available finishes: White (RAL 9010), Black (RAL 9011), Wellbeing and BeSocial palette.



Finish: Matte black RAL 9011 **Dimensions:** 847 x 67 x 80 mm

Installation: Suspended

TECHNICAL SPECIFICATIONS:

 Light output:
 1.397 lm
 ⁰K :
 TW

 Plum:
 17,2W
 CRI :
 90

 Efficacy:
 81,2 lm/w
 MacAdam:
 3

 UGR:
 <19</td>
 Power Supply:
 220-240V 50/60Hz

 Type:
 MID POWER LED
 Gear:
 Adjustable DALI DT8

LED Lifetime: 50.000 L80 B10 (Ta=25°C)

Power: 13.9W

Light output tolerance +/- 10%

















CUSTOM MADE OPTIONS:









Data according to regulations 2019/2020/EU and 2019/2015/EU









LAMPTUB 60 SUSP. CEILING ROSE



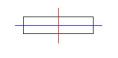
L61SE084MOOC9TWDB

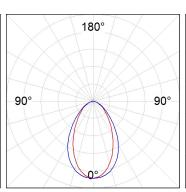
LTUB60 SU RE 840 2400 TW COMF DALI BK


PHOTOMETRIC DATA:

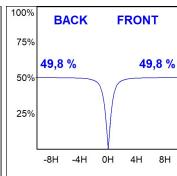
L61SE084MOOC9TWDB η = 100% Imax = 663 cd/klm UTE: 1,00C

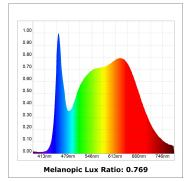
CIE: 66 90 99 100 100

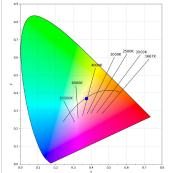


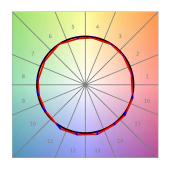


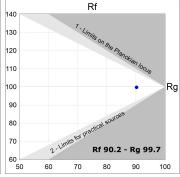












LAMPTUB 60 SUSP. CEILING ROSE



ACCESORIES:

Assembly



Product code:

L6SUECB



LTUB60 ACC. SUR END COVER BK.



Product code:

L6SUECW

Description:

LTUB60 ACC. SUR END COVER WH.



Product code:

L6SUECW3

Description:

LTUB60 ACC. SUR END COVER WE.



Product code:

L6SUECW4

Description:

LTUB60 ACC. SUR END COVER BS.