### LAMPTUB 60 SUSP. CEILING ROSE



### L61SE084MOOC930N3

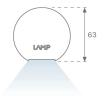
LTUB60 SU RE 840 2500 WW COMF WE



### Description:

Surface mounted luminaire Lamptub 60 from LAMP. Made of recycled aluminium extrusion with circular section of 60mm and length of 840mm, an opal comfort diffuser made of a translucent polycarbonate diffuser and an optical film to achieve a controlled light distribution and low UGR<19. Model for MID-POWER LED, with colour temperature 3000K with CRI90. Built-in electronic ON/OFF control gear. With IP40, IK07 degree of protection. Insulation class I / II. Group 0 photobiological safety. Lifetime: 72.000h L80 B10. Compatible with Lamp Nomadic system. Available finishes: White (RAL 9010), Black (RAL 9011), Wellbeing and BeSocial palette.

Palette WELLBEING - 3 TEXTURED Finish:



Installation: Suspended

### **TECHNICAL SPECIFICATIONS:**

Light output: 1.430 lm °K: 3000 Plum: 17,8W CRI: 90 Efficacy: 80,3 lm/w 64 R9: UGR: MacAdam: 3

Type: MID POWER LED Power Supply: 220-240V 50/60Hz

LED Lifetime: 72.000 L80 B10 (Ta=25°C) Gear: Electronic

Power:

## Light output tolerance +/- 10%



































**CUSTOM MADE OPTIONS:** 



## LAMPTUB 60 SUSP. CEILING ROSE

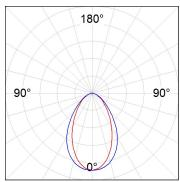


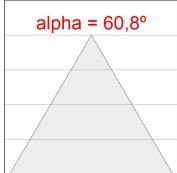
L61SE084MOOC930N3

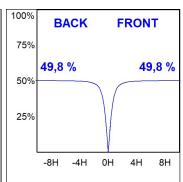
## **LTUB60 SU RE 840 2500 WW COMF WE**

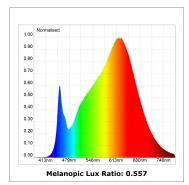
### **PHOTOMETRIC DATA:**

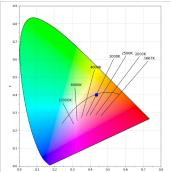
L61SE084MOOC930N3  $\eta$  = 100% lmax = 663 cd/klm lmax = 1,00C lmax = 669 99 100 100

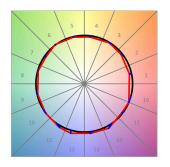


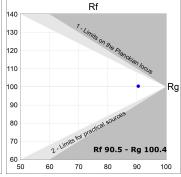












## LAMPTUB 60 SUSP. CEILING ROSE



# ACCESORIES:

## **Assembly**



Product code:

L6SUECB



LTUB60 ACC. SUR END COVER BK.



Product code:

L6SUECW



LTUB60 ACC. SUR END COVER WH.



Product code:

L6SUECW3

Description:

LTUB60 ACC. SUR END COVER WE.



Product code:

L6SUECW4

Description:

LTUB60 ACC. SUR END COVER BS.