## LAMPTUB 60 SUSP. CEILING ROSE



## L61SE084MOOC927NW

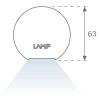
## - LTUB60 SU RE 840 2400 VWW COMF WH



## Description:

Surface mounted luminaire Lamptub 60 from LAMP. Made of recycled aluminium extrusion with circular section of 60mm and length of 840mm, an opal comfort diffuser made of a translucent polycarbonate diffuser and an optical film to achieve a controlled light distribution and low UGR<19. Model for MID-POWER LED, with colour temperature 2700K with CRI90. Built-in electronic ON/OFF control gear. With IP40, IK07 degree of protection. Insulation class I / II. Group 0 photobiological safety. Lifetime: 72.000h L80 B10. Compatible with Lamp Nomadic system. Available finishes: White (RAL 9010), Black (RAL 9011), Wellbeing and BeSocial palette.

Finish: Matte white RAL 9010



Installation: Suspended

## **TECHNICAL SPECIFICATIONS:**

 Light output:
 1.358 lm
 °K:
 2700

 Plum:
 17,8W
 CRI:
 90

 Efficacy:
 76,3 lm/w
 R9:
 57

 UGR:
 <19</td>
 MacAdam:
 3

Type: MID POWER LED Power Supply: 220-240V 50/60Hz

LED Lifetime: 72.000 L80 B10 (Ta=25°C) Gear: Electronic

**Power:** 15.1W

## Light output tolerance +/- 10%





















**CUSTOM MADE OPTIONS:** 



Data according to regulations 2019/2020/EU and 2019/2015/EU

## LAMPTUB 60 SUSP. CEILING ROSE



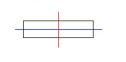
L61SE084MOOC927NW

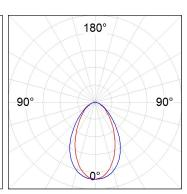
## LTUB60 SU RE 840 2400 VWW COMF WH


## **PHOTOMETRIC DATA:**

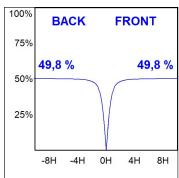
L61SE084MOOC927NW  $\eta$  = 100% Imax = 663 cd/klm UTE: 1,00C

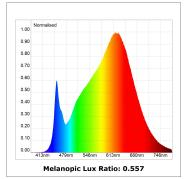
CIE: 66 90 99 100 100

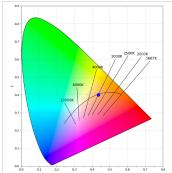


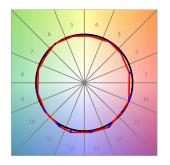














## LAMPTUB 60 SUSP. CEILING ROSE



# ACCESORIES:

## **Assembly**



Product code:

L6SUECB



LTUB60 ACC. SUR END COVER BK.



Product code:

L6SUECW



LTUB60 ACC. SUR END COVER WH.



Product code:

L6SUECW3

Description:

LTUB60 ACC. SUR END COVER WE.



Product code:

L6SUECW4

Description:

LTUB60 ACC. SUR END COVER BS.