LAMPTUB 60 SUSP. CEILING ROSE



L61SE084MOIO940DW

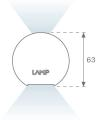


- LTUB60 SU RE 840 3700 NW D/I OP DALI WH

Description:

Surface mounted luminaire Lamptub 60 from LAMP. Made of recycled aluminium extrusion with circular section of 60mm and length of 840mm. Direct-indirect light model with opal polycarbonate diffuser. Model for MID-POWER LED, with colour temperature 4000K with CRI90. Built-in electronic DALI control gear. With IP40, IK07 degree of protection. Insulation class I / II. Group 0 photobiological safety. Lifetime: 72.000h L80 B10. Compatible with Lamp Nomadic system. Available finishes: White (RAL 9010), Black (RAL 9011), Wellbeing and BeSocial palette.

Finish: Matte white RAL 9010



Installation: Suspended

TECHNICAL SPECIFICATIONS:

Light output: 2.246 lm °K: 4000 Plum: 25,9W CRI: 90 Efficacy: 86,7 lm/w 70 R9: Type: MID POWER LED MacAdam: 3

 LED Lifetime:
 72.000 L80 B10 (Ta=25°C)
 Power Supply:
 220-240V 50/60Hz

 Power:
 27.7W
 Gear:
 Adjustable DALI

Light output tolerance +/- 10%





CUSTOM MADE OPTIONS:

RAW

LAMPTUB 60 SUSP. CEILING ROSE

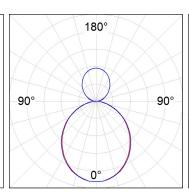



L61SE084MOIO940DW

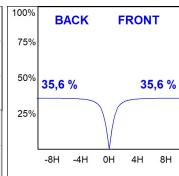
LTUB60 SU RE 840 3700 NW D/I OP DALI WH

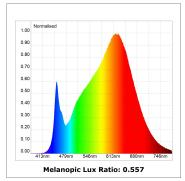
PHOTOMETRIC DATA:

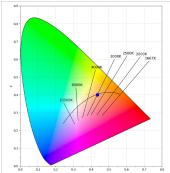
L61SE084MOIO940NW η = 100% Imax = 277 cd/klm UTE: 0,71E + 0,29T CIE: 50 81 97 71 100

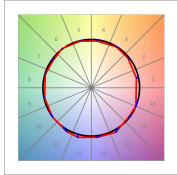














LAMPTUB 60 SUSP. CEILING ROSE



ACCESORIES:

Assembly



Product code:

L6SUECB



LTUB60 ACC. SUR END COVER BK.



Product code:

L6SUECW



LTUB60 ACC. SUR END COVER WH.



Product code:

L6SUECW3

Description:

LTUB60 ACC. SUR END COVER WE.



Product code:

L6SUECW4

Description:

LTUB60 ACC. SUR END COVER BS.