## LAMPTUB 60 SUSP. CEILING ROSE



## L61SE084MOIO930D4

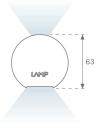


## - LTUB60 SU RE 840 3500 WW D/I OP DALI BS

## Description:

Surface mounted luminaire Lamptub 60 from LAMP. Made of recycled aluminium extrusion with circular section of 60mm and length of 840mm. Direct-indirect light model with opal polycarbonate diffuser. Model for MID-POWER LED, with colour temperature 3000K with CRI90. Built-in electronic DALI control gear. With IP40, IK07 degree of protection. Insulation class I / II. Group 0 photobiological safety. Lifetime: 72.000h L80 B10. Compatible with Lamp Nomadic system. Available finishes: White (RAL 9010), Black (RAL 9011), Wellbeing and BeSocial palette.

Finish: Palette BE SOCIAL - 4 TEXTURED



#### Installation: Suspended

## **TECHNICAL SPECIFICATIONS:**

Light output: 2.176 lm °K: 3000 Plum: 25,9W CRI: 90 Efficacy: 84 lm/w 64 R9: Type: MID POWER LED MacAdam: 3

 LED Lifetime:
 72.000 L80 B10 (Ta=25°C)
 Power Supply:
 220-240V 50/60Hz

 Power:
 27.7W
 Gear:
 Adjustable DALI

## Light output tolerance +/- 10%























# **CUSTOM MADE OPTIONS:**



# LAMPTUB 60 SUSP. CEILING ROSE

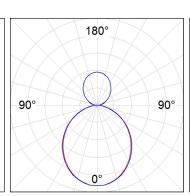



L61SE084MOIO930D4

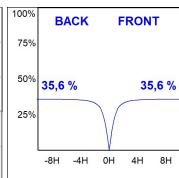
# LTUB60 SU RE 840 3500 WW D/I OP DALI BS

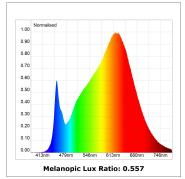
## **PHOTOMETRIC DATA:**

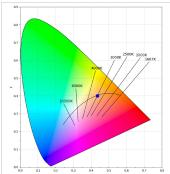
L61SE084MOIO930N4  $\eta$  = 100% lmax = 277 cd/klmUTE: 0,71E + 0,29T CIE: 50 81 97 71 100

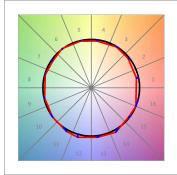














# LAMPTUB 60 SUSP. CEILING ROSE



# ACCESORIES:

# **Assembly**



Product code:

L6SUECB



LTUB60 ACC. SUR END COVER BK.



Product code:

L6SUECW



LTUB60 ACC. SUR END COVER WH.



Product code:

L6SUECW3

Description:

LTUB60 ACC. SUR END COVER WE.



Product code:

L6SUECW4

Description:

LTUB60 ACC. SUR END COVER BS.