# LAMPTUB 60 SUSP. CEILING ROSE



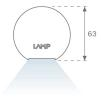
## L61SE084LOOP940N4

# LTUB60 SU RE 840 1300 NW OPAL BS

## Description:

Surface mounted luminaire Lamptub 60 from LAMP. Made of recycled aluminium extrusion with circular section of 60mm and length of 840mm, with opal polycarbonate diffuser. Model for MID-POWER LED, with colour temperature 4000K with CRI90. Built-in electronic ON/OFF control gear. With IP40, IK07 degree of protection. Insulation class I / II. Group 0 photobiological safety. Lifetime: 72.000h L80 B10. Compatible with Lamp Nomadic system. Available finishes: White (RAL 9010), Black (RAL 9011), Wellbeing and BeSocial palette.

Finish: Palette BE SOCIAL - 4 TEXTURED



Installation: Suspended

## **TECHNICAL SPECIFICATIONS:**

Light output: 778 lm °K: 4000 Plum: 9,7W CRI: 90 Efficacy: 80,2 lm/w 70 R9: Type: MID POWER LED MacAdam: 3

LED Lifetime: 72.000 L80 B10 (Ta=25°C) Power Supply: 220-240V 50/60Hz

Gear: Power: 8.5W Electronic

#### Light output tolerance +/- 10%





# **CUSTOM MADE OPTIONS:**



# LAMPTUB 60 SUSP. CEILING ROSE

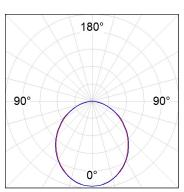


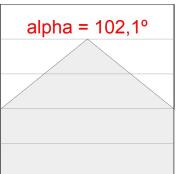
L61SE084LOOP940N4

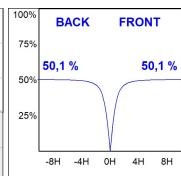
LTUB60 SU RE 840 1300 NW OPAL BS

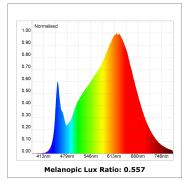
# **PHOTOMETRIC DATA:**

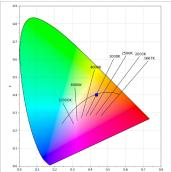
L61SE084LOOP940N4 η = 100% Imax = 390 cd/klm UTE: 1,00E + 0,00T CIE: 50 81 97 100 100

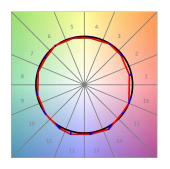














Data according to regulations 2019/2020/EU and 2019/2015/EU

# LAMPTUB 60 SUSP. CEILING ROSE



# ACCESORIES:

# **Assembly**



Product code:

L6SUECB



LTUB60 ACC. SUR END COVER BK.



Product code:

L6SUECW



LTUB60 ACC. SUR END COVER WH.



Product code:

L6SUECW3

Description:

LTUB60 ACC. SUR END COVER WE.



Product code:

L6SUECW4

Description:

LTUB60 ACC. SUR END COVER BS.