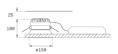
# **KOMBIC 150 DOWNLIGHT**

#### K21RD2040EL840NWW





### KOMBIC 150 RD 2000 IP43 NW EL WH/WH

#### **Description:**

LAMP Round recessed downlight KOMBIC 150 RD 2100. Reflector made of recycled polycarbonate R-PC FR WHITE TM non-brominated flame retardant additive. Flammability grade V0 according to UL94. Elliptical optic option is the perfect choice for lighting walkways and longitudinal areas such as counters or areas adjacent to work areas. This product allows for increased spacing between luminaires, reducing the effect of residual light on walls and providing a pleasant atmosphere in the space.Heatsink made of die-cast aluminium with black finish. COB LED, colour temperature 4000K and CRI80. Electronic ON OFF gear included. IP44 rated. Insulation Class II. Photobiological safety group 0. LED life time: 60.000 L80 B10. Available finishes: White and black. Environmental Product Declaration - EPD®available, according to UNE-EN ISO 9001:2015 and UNE-EN ISO 14001:2015.

Finish: Matte white RAL 9010

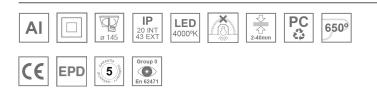
Weight: 725 g

Installation: Recessed

#### **TECHNICAL SPECIFICATIONS:**

Light output:	1.730 lm	°K :	4000
Plum:	13,4W	CRI :	80
Efficacy:	129,1 lm/w	MacAdam:	3
Туре:	СОВ	Power Supply:	220-240V 50/60Hz
LED Lifetime:	60.000 L80 B10 (Ta=25⁰C)	Gear:	Electronic
Power:	12W		

#### Light output tolerance +/- 10%



## **CUSTOM MADE OPTIONS:**



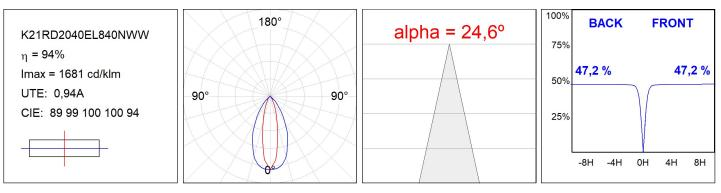
Worktitude for light

## **KOMBIC 150 DOWNLIGHT**

K21RD2040EL840NWW

KOMBIC 150 RD 2000 IP43 NW EL WH/WH





Worktitude for light