KOMBIC 100 SURFACE TRACK



K11TK1523RW940NBW

- KOMBIC 100 TK 1500 IP23 9NW RF WFL BK/WH

Description:

Finish: Matte black RAL 9011

Weight: 502 g

Installation: 3-Circuit track

TECHNICAL SPECIFICATIONS:

Light output: 1.299 lm °K: 4000 Plum: 14,1W CRI: 90 Efficacy: 92,3 lm/w R9: 65 UGR: <19 MacAdam: 3

Type: COB **Power Supply:** 220-240V 50/60Hz

LED Lifetime: 50.000 L80 B10 (Ta=25°C) Gear: Electronic

Power: 13W

Light output tolerance +/- 10%



CUSTOM MADE OPTIONS:



KOMBIC 100 SURFACE TRACK




K11TK1523RW940NBW

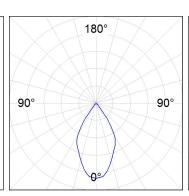
KOMBIC 100 TK 1500 IP23 9NW RF WFL BK/WH


PHOTOMETRIC DATA:

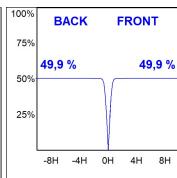
$$\label{eq:kinder} \begin{split} &\text{K11TK1523RW940NBW} \\ &\eta = 100\% \\ &\text{Imax} = 1293 \text{ cd/klm} \\ &\text{UTE:} \end{split}$$

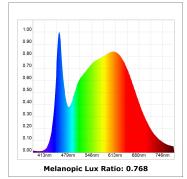
CIE: 99 100 100 100 100

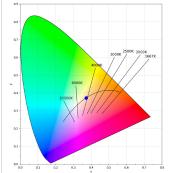


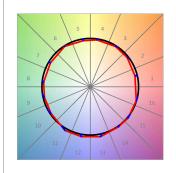


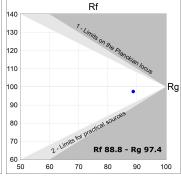












Data according to regulations 2019/2020/EU and 2019/2015/EU