# **KOMBIC 100 SUT**



K11ST2523RW840NWB

- KOMBIC 100 SUT 2500 IP23 NW RF WFL WH/BK

Description:

Finish: Matte white RAL 9010

Weight: 502 g

Installation: Suspended

# **TECHNICAL SPECIFICATIONS:**

 Light output:
 2.184 lm
 %:
 4000

 Plum:
 21,6W
 CRI:
 80

 Efficacy:
 101,1 lm/w
 MacAdam:
 3

**Type:** COB **Power Supply:** 220-240V 50/60Hz

Gear:

Electronic

**LED Lifetime:** 50.000 L80 B10 (Ta=25°C)

Power: 19W

Light output tolerance +/- 10%

EPD

Tel. +34937366800 Web www.lamp.es

# **KOMBIC 100 SUT**



K11ST2523RW840NWB

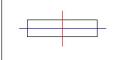
# KOMBIC 100 SUT 2500 IP23 NW RF WFL WH/BK

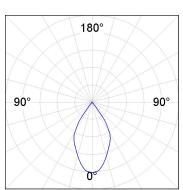
## **PHOTOMETRIC DATA:**


 $K11ST2523RW840NWB $$\eta = 100\%$$$Imax = 1215 cd/klm$ 

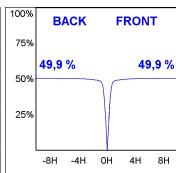
UTE: 1,00A

CIE: 94 97 99 100 100









Data according to regulations 2019/2020/EU and 2019/2015/EU