KOMBIC 100 SUT



K11ST2023RW940NMB

KOMBIC 100 SUT 2000 IP23 9NW RF WFL M/B				
Description:				
				
	lized polycarbonate mate			
Weight: 502 g				
Installation:	Suspended			
TECHNICAL SI	PECIFICATIONS:			
Light output:	1.902 lm	°K :	4000	
Plum:	21,6W	CRI:	90	
Efficacy:	88 lm/w	R9:	65	
Type:	COB	MacAdam:	3	
LED Lifetime:	50.000 L80 B10 (Ta=25°C)	Power Supply:	220-240V 50/60Hz	
Power:	13W	Gear:	Electronic	

Light output tolerance +/- 10%



CUSTOM MADE OPTIONS:



KOMBIC 100 SUT







PHOTOMETRIC DATA:

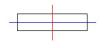
K11ST2023RW940NMB

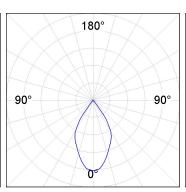
 $\eta = 100\%$


lmax = 1215 cd/klm

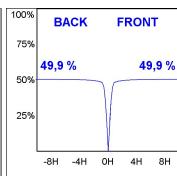
UTE: 1,00A

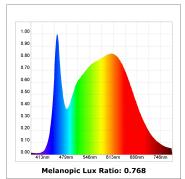
CIE: 94 97 99 100 100

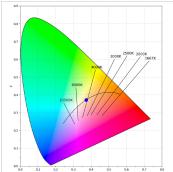


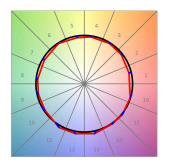


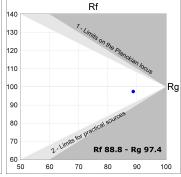












Data according to regulations 2019/2020/EU and 2019/2015/EU