KOMBIC 100 SUT



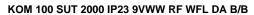
K11ST2023RW927DBW

KOM 100 SUT 2000 IP23 9VWW RF WFL DA B/B Description: Weight: 712 g Installation: Recessed **TECHNICAL SPECIFICATIONS:** Light output: 1.568 lm °K: 2700 20W Plum: CRI: 90 Efficacy: 78,9 lm/w R9: 58 Type: СОВ MacAdam: 3 LED Lifetime: 50.000 L80 B10 (Ta=25°C) Power Supply: 220-240V 50/60Hz Power: 13W Gear: Adjustable DALI Light output tolerance +/- 10% **EPD CUSTOM MADE OPTIONS:**



KOMBIC 100 SUT



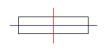


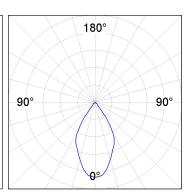


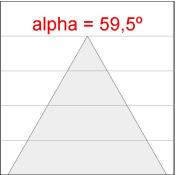
PHOTOMETRIC DATA:

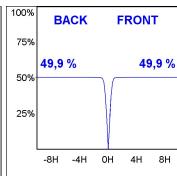
$$\label{eq:control_equation} \begin{split} & \text{K11ST2023RW927DBW} \\ & \eta = 100\% \\ & \text{Imax} = 1293 \text{ cd/klm} \\ & \text{UTE:} \end{split}$$

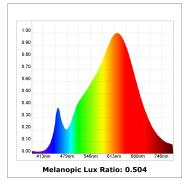
CIE: 99 100 100 100 100

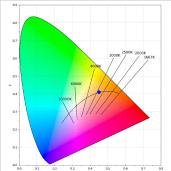


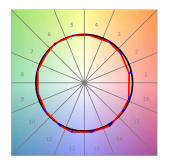


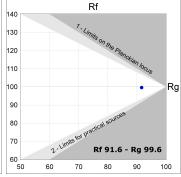












Data according to regulations 2019/2020/EU and 2019/2015/EU