KOMBIC 100 SUT



K11ST1523RW940NWB

KOMBIC 100 SUT 1500 IP23 9NW RF WFL W/B Description: Finish: Matte white RAL 9010 Weight: 502 g Installation: Suspended **TECHNICAL SPECIFICATIONS:** Light output: 1.406 lm °K: 4000 14,1W CRI: 90 99,7 lm/w R9: 65

220-240V 50/60Hz

Power Supply:

Plum: Efficacy:

Type: СОВ MacAdam: 3 LED Lifetime:

50.000 L80 B10 (Ta=25°C)

Power: 13W Gear: Electronic

Light output tolerance +/- 10%



KOMBIC 100 SUT



K11ST1523RW940NWB

KOMBIC 100 SUT 1500 IP23 9NW RF WFL W/B

PHOTOMETRIC DATA:

K11ST1523RW940NWB

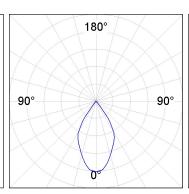
 $\eta = 100\%$


lmax = 1215 cd/klm

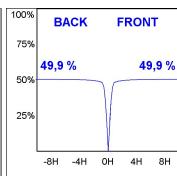
UTE: 1,00A

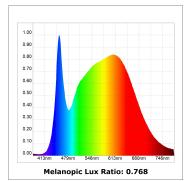
CIE: 94 97 99 100 100

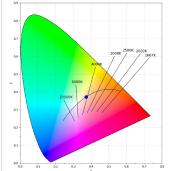


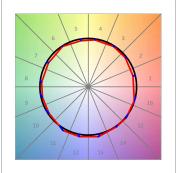


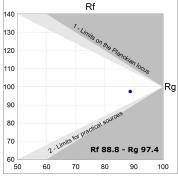












Data according to regulations 2019/2020/EU and 2019/2015/EU