## **KOMBIC 100 SUT**



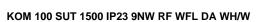
K11ST1523RW940DWW

KOM 100 SUT 1500 IP23 9NW RF WFL DA WH/W				
Description:				
Walaka 740 a				
Weight: 712 g				
Installation: R	ecessed			
TECHNICAL SP	ECIFICATIONS:			
Light output:	1.406 lm	°K :	4000	
Plum:	13,9W	CRI:	90	
Efficacy:	101,1 lm/w	R9 :	65	
Туре:	СОВ	MacAdam:	3	
LED Lifetime:	50.000 L80 B10 (Ta=25°C)	Power Supply:		
Power:	13W	Gear:	Adjustable DALI	
Light output tole	rance +/- 10%			
EPD				
CUSTOM MAD	E OPTIONS:			



## **KOMBIC 100 SUT**







## **PHOTOMETRIC DATA:**

K11ST1523RW940DWW

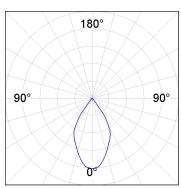
 $\eta = 100\%$ 

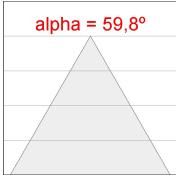
lmax = 1215 cd/klm

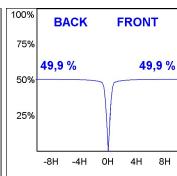
UTE: 1,00A

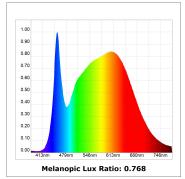
CIE: 94 97 99 100 100

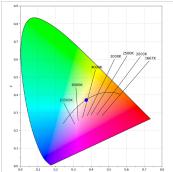


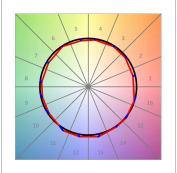


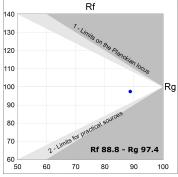












Data according to regulations 2019/2020/EU and 2019/2015/EU