KOMBIC 100 SUT



K11ST1523RW930NWW

KOMBIC 100 SUT 1500 IP23 9WW RF WFL W/W

Description:

Finish: Matte white RAL 9010

Weight: 502 g

Installation: Suspended

TECHNICAL SPECIFICATIONS:

Light output: 1.318 lm °K: 3000 Plum: 14,1W CRI: 90 Efficacy: 93,5 lm/w R9: 53 Type: СОВ MacAdam: 3

LED Lifetime: 50.000 L80 B10 (Ta=25°C) 220-240V 50/60Hz Power Supply:

Power: 13W Gear: Electronic

Light output tolerance +/- 10%

EPD

KOMBIC 100 SUT







PHOTOMETRIC DATA:

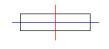
K11ST1523RW930NWW

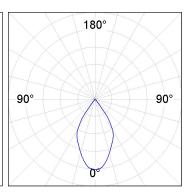
 $\eta = 100\%$

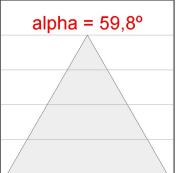
lmax = 1215 cd/klm

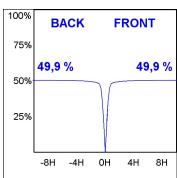
UTE: 1,00A

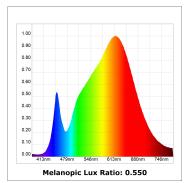
CIE: 94 97 99 100 100

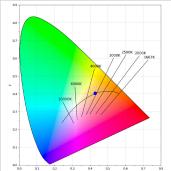


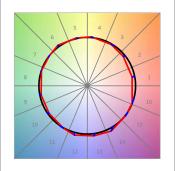


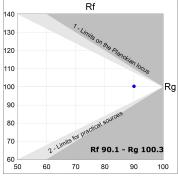












Data according to regulations 2019/2020/EU and 2019/2015/EU