KOMBIC 100 SUT



K11ST1523RW930DWW

KOM 100 SUT 1500 IP23 9WW RF WFL DA WH/W			
Description:			
Weight: 712 g			
Installation: Recessed			
TECHNICAL SPECIFICATIONS:			
Light output:	1.318 lm	°K:	3000
Plum:	13,9W	CRI:	90
Efficacy:	94,8 lm/w	R9:	53
Type:	СОВ	MacAdam:	3
LED Lifetime:	50.000 L80 B10 (Ta=25°C)	Power Supply:	
Power:	13W	Gear:	Adjustable DALI
Light output tolerance +/- 10%			
EPD			
CUSTOM MADE OPTIONS:			



KOMBIC 100 SUT



K11ST1523RW930DWW

KOM 100 SUT 1500 IP23 9WW RF WFL DA WH/W

PHOTOMETRIC DATA:

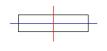
K11ST1523RW930DWW

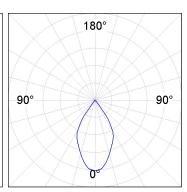
 $\eta = 100\%$


lmax = 1215 cd/klm

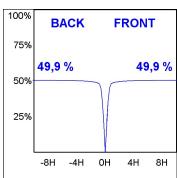
UTE: 1,00A

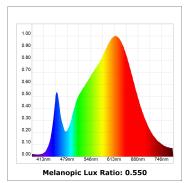
CIE: 94 97 99 100 100

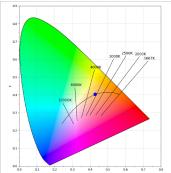


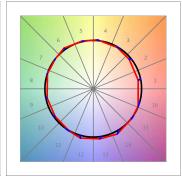


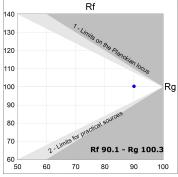












Data according to regulations 2019/2020/EU and 2019/2015/EU