## **KOMBIC 100 DOWNLIGHT**



K11SQ2040WF930NWW

- KOMBIC 100 SQ 2000 IP43 9WW WFL WH/WH

Description:

Finish: Matte white RAL 9010

## **TECHNICAL SPECIFICATIONS:**

 Light output:
 1.470 lm
 ⁰K :
 3000

 Plum:
 14W
 CRI :
 90

 Efficacy:
 105 lm/w
 R9 :
 66

**UGR**: <19 **Power Supply**: 220-240V 50/60Hz

Type: COB

**LED Lifetime:** >100.000h L90 B10 (Ta=25°C)

Power: 12,2W

Light output tolerance +/- 10%

**IP** 20 INT 43 EXT

EPD

# **CUSTOM MADE OPTIONS:**





















## **KOMBIC 100 DOWNLIGHT**



K11SQ2040WF930NWW

## KOMBIC 100 SQ 2000 IP43 9WW WFL WH/WH

### **PHOTOMETRIC DATA:**

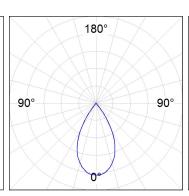
K11SQ2040WF930NWW  $\eta = 100\%$ 

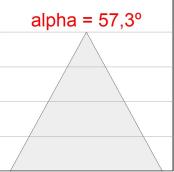
lmax = 1239 cd/klm

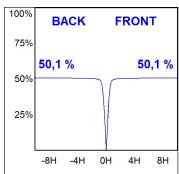
UTE: 1,00A

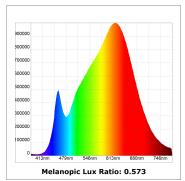
CIE: 96 99 100 100 100

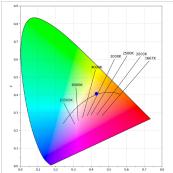


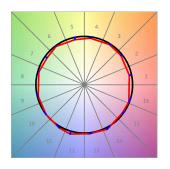


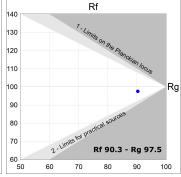












Data according to regulations 2019/2020/EU and 2019/2015/EU