## **KOMBIC 100 DOWNLIGHT**



K11SQ1540WFWB3NBW

- KOMBIC 100 SQ 1200 IP43 WBW WFL BK/WH

**Description:** 

Finish: Matte black RAL 9011

### **TECHNICAL SPECIFICATIONS:**

Light output:	1.180 lm	⁰K :	3000
Plum:	13,5W	CRI :	95
Efficacy:	87,4 lm/w	R9 :	99
UGR:	<19		
LED Lifetime:	>100.000h L90 B10 (Ta=25°C)		
Power:	11,8W		

#### Light output tolerance +/- 10%



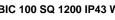
## **CUSTOM MADE OPTIONS:**



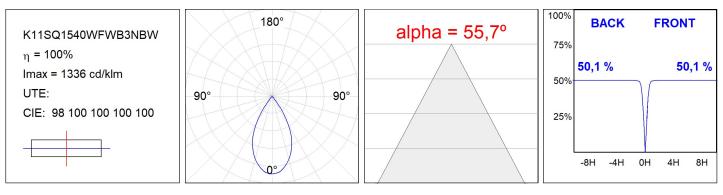
# **KOMBIC 100 DOWNLIGHT**

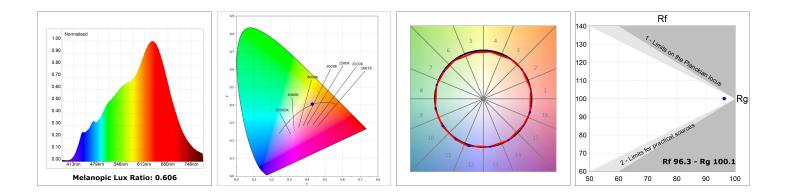
K11SQ1540WFWB3NBW

KOMBIC 100 SQ 1200 IP43 WBW WFL BK/WH









LAMP reserves the right to change the technical specifications of their products. These changes will allow the continual improvement of the products and will also ensure the conformity to current legal changes. Updated information is always available in our website www.lamp.es

Worktitude for light