## **KOMBIC 100 SURFACE**



K11SF2523RF840NWB

- KOMBIC 100 SF 2500 IP23 NW RF FL WH/BK

Description:

Finish: Matte white RAL 9010

Weight: 680 g

Installation: Surface

## **TECHNICAL SPECIFICATIONS:**

Light output: 2.318 lm °K: 4000 Plum: 21,6W CRI: 80 Efficacy: 107,3 lm/w R9: 80 UGR: <19 MacAdam: 3

**Type:** COB **Power Supply:** 220-240V 50/60Hz

LED Lifetime: 50.000 L70 B10 (Ta=25°C) Gear: Electronic

Power: 19W

Light output tolerance +/- 10%

EPD

Data according to regulations 2019/2020/EU and 2019/2015/EU

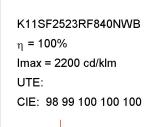
# **KOMBIC 100 SURFACE**

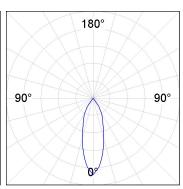


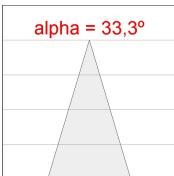
K11SF2523RF840NWB

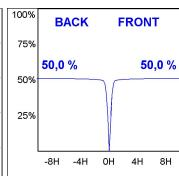
KOMBIC 100 SF 2500 IP23 NW RF FL WH/BK

## **PHOTOMETRIC DATA:**









## **KOMBIC 100 SURFACE**



ACCESORIES:

Suspension



Product code:

K11SUADLATBK

Description: Product code:

KOMBIC 100 SF ADAPT. LATERAL CABLE BK

**Product code:**K11SUADLATWH

Description:

KOMBIC 100 SF ADAPT. LATERAL CABLE WH