KOMBIC 100 SURFACE



K11SF2523RF840NMB

KOMBIC 100 SF 2500 IP23 NW RF FL MA/BK

Description:

Finish: metalized polycarbonate mate

Weight: 680 g

Installation: Surface

TECHNICAL SPECIFICATIONS:

Light output: 2.318 lm °K: 4000 Plum: 21,6W CRI: 80 Efficacy: 101,1 lm/w R9: 80 UGR: <19 3

MacAdam: Type: СОВ

LED Lifetime: 50.000 L70 B10 (Ta=25°C) Gear: Electronic

Power Supply:

220-240V 50/60Hz

Power: 19W

Light output tolerance +/- 10%

EPD

KOMBIC 100 SURFACE

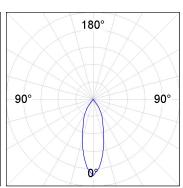


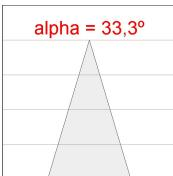
K11SF2523RF840NMB

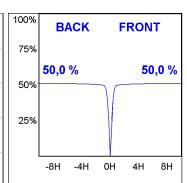
KOMBIC 100 SF 2500 IP23 NW RF FL MA/BK

PHOTOMETRIC DATA:

K11SF2523RF840NMB η = 100% Imax = 2200 cd/klm UTE: CIE: 98 99 100 100 100







KOMBIC 100 SURFACE



ACCESORIES:

Suspension



Product code:

K11SUADLATBK

Description: Product code:

KOMBIC 100 SF ADAPT. LATERAL CABLE BK

Product code:K11SUADLATWH

Description:

KOMBIC 100 SF ADAPT. LATERAL CABLE WH